FATH

MADE FOR YOU:

FATH

INNOVATIONS OF A CONTRACTOR OF

FATH GmbH | INNOVATIONS@FATH 22|02

Edition 1.1 English

FATH

INNOVATIONS OFATH

CONTENT

FATH inside A pivotal point in **FATH** history

> FATH in conversation Innovations at FATH






ENGINEERING COMPONENTS

Components Work Station Floor Elements Hinges Connecting Systems Handles & Latches Cover Elements







LEAN 4.0

Visual Management Material Flow

ambos.io

beyond intralogistics

Information

Part number index Alphabetical index

FATH INSIDE

A PIVOTAL POINT IN **FATH** HISTORY

SPRING 2020 AT FATH

At that memorable time when a still new global crisis is causing uncertainty, a handful of responsible FATH employees and a small team of consultants from claudiusbähr+friends sit together, at a great distance from each other. At issue is a fundamental repositioning of FATH, not for its own sake and not out of vanity, but because over the years it has become increasingly difficult to communicate what FATH actually does and where FATH wants to go.

A SHORT HINDSIGHT

Only 30 years have passed since Mirko Jan Fath and his father Werner started making plastic parts with a second-hand injection molding machine in a historic barn. A little later, Wido Fath joined them, with freshly acquired business knowledge, and the exciting process of building an international corporate group had begun. The company developed organically in phases: first it was professionalized and organized, then new markets for plastic and steel components were sought and found. This was logically followed by internationalization, initially with branches in China and the USA. In the decade of the new millennium, FATH finally began to acquire completely new competences and open up new markets through partnerships and acquisitions.

AND NOW: THE STOCKTAKING

Now, in 2020, FATH is packed with a wealth of opportunities, connections, products and activities that can hardly be represented by just one brand: Thirteen languages are spoken in the FATH world, more than five different independent companies belong to it and the basic catalogue for standard engineering components alone contains a good 3,000 different products. This is managed by more than 400 employees worldwide. In addition, there are partnerships with highly specialised companies, start-ups and universities. An entire ecosystem has been created.

A KEY STEP

Now the focus is on how to communicate this range to potential customers and partners in a comprehensible and manageable way - and what goals FATH sets itself for the future.

The timing of this meeting seems unfavorable at first, and yet: in no time at all, the large meeting room is filled with optimism, good humor and motivation. Claudia Bähr clearly shows the FATH team the wealth of intangible assets they have accumulated in the meantime. It is clear to everyone in the room: we want to do something with this, we don't want to let it go unused!

The first step is to bring order to the portfolio: People - Machine - Material is the triad with which every FATH product and every FATH solution can be represented. Then four Spaces are defined, i.e. rooms in which the various activities in the FATH Ecosystem find a home: FATH PS stands for Parts and Solutions, the products that the classic customer is familiar with. The FATH LAB is the place for new developments, also and especially with external partners. The Academy (abbreviated FATH AY) serves to store and exchange knowledge, experience and competence.



The **FATH** premises at Hügelmühle near Spalt.

And in the Experience Factory (FATH XF), employees, customers and partners will in future be able to experience live and directly how FATH products and solutions enrich working life in practice and contribute to improved value creation.

This brings us to the somewhat unexpected core point of the meeting: the question of what role FATH should play in the future on the markets and for everyone who works with FATH. It quickly becomes clear that it cannot indefinitely be about economic optimization, about the next gram, the next second, the next cent. Economizing and optimizing approach their limits at some point.

WHAT IS IT ABOUT?

In everything that people do, however, the main point is that people can live – live better, ideally. Working to live, not live to work – that has always been FATH's philosophy. To work pleasantly and meaningfully in order to live more relaxed and optimistic, that should be the new goal. At FATH we call this

ENRICH YOUR WORKING LIFE.

At this point, some kind of pioneering spirit spreads through the group. Everyone, from the production manager to the CEO to the marketing manager, is visibly inspired by this idea. This is how it can work, this is how FATH will move into the future, no matter what overall societal crises and irritations come along!

THE FATH PATH

Later, it becomes clear that the roundtable has developed its own, FATH-specific version of what is now known as the "New Work" megatrend. The focus here, however, is less on work-life blending, a concept that arguably threatens to open a new chapter of institutionalised self-exploitation. The emphasis is instead on ideas such as joy, collaboration and significance.

Helpful for this are simple and practical working tools and streamlined processes, but also a pleasant, healthy working environment in which clarity, warmth and space for personal encounters can be found.

The implementation of these ideas is still in its first stages. But already now, six months after the official start of the new FATH positioning (which is also reflected in the new corporate identity), it is clear to see what momentum this has triggered.

Every decision is reviewed to see if it is helpful in terms of this corporate goal, and at the same time many new ideas are generated on how ENRICH YOUR WORKING LIFE. can be realized for the benefit of our customers, partners and employees.

This is definitely the point at which the FATH Ecosystem wants to and will take on a formative, innovation-driving, trend-setting role in the market. Now things are really starting to happen.

And because we can't do it alone, we hope to inspire employees, customers and partners alike to follow the motto:

Be part of it.

FATH IN CONVERSATION

INNOVATIONS AT FATH:

From customer challenge via the **FATH** Experience Factory to the finished product

How does a clever idea become a new **FATH** product? This is precisely the subject of our discussion with Volker Walz, our product manager. This developed into an interesting interview, highlighting our innovations and explaining our underlying motivation:

The FATH product worlds are diversified. So what is behind this diversification?

In our capacity as a component specialist, we have become familiar with the needs of people working on the shop floor over many years. We have consistently expanded our portfolio with products and solutions that make people's jobs easier.

ENRICH YOUR WORKING LIFE.

This is not an empty promise, but the motivation that drives each of us every day.

Where do the ideas for new FATH products originate?

The ideas come from the real world - from watching and listening at the customer's site and from our own production facility. Feedback from our customers has led to the development of new product areas that are always related to our roots aluminum profile system components. For example **FATH** LEAN 4.0. These products directly influence the working world on the shop floor by optimizing interfaces in production areas and making processes more efficient.

So FATH product worlds complement each other?

Yes, they do. In many areas, solutions work seamlessly with **FATH** components: for example, FIFO stations for dollies, labeling including stable connection to a profile, or the revolutionary Flowsort sorting modules used in intralogistics. The ambos. io web app also digitizes work processes that are executed using analog structures. The solutions can be combined individually as required and help to build a productive and highly efficient industrial ecosystem.

How is it ensured that new solutions really add value?

Through their direct practical application! All **FATH** products and solutions are created collaboratively by the people who will later use them. Unique to **FATH** in this respect is our **FATH** Experience Factory (**FATH** XF). Innovations are created right here, on our own shop floor, using **FATH** products. And this is also where our most critical users reside - my colleagues in production and intralogistics. They give us unbridled feedback on our products and also provide us with new ideas. Colleagues who are on site with customers from a wide range of industries complement the pool of ideas with their experiences.

How does the actual development process unfold?

Through the internal and external interaction we



know exactly what the market demands. These demands are then transformed into ideas and concepts in our innovation lab, in a collaborative dialog with our customers. After this phase we are familiar with the technical requirements and can evaluate the feasibility.

We then hand over the project to the product deve-lopment experts. From there, we move on to the development of prototypes and production of samples, and finally to pilot series products, which often have their first application in the **FATH** Experience Factory.

Can you cite a current example of this procedure?

Volker Walz, Produktmanager bei FATH

Yes, one example is the **FATH** bracket range, which was created in this way – it is a whole series of different shop floor helpers. Here, too, our colleagues have consistently continued to think ahead in terms of customer benefits.

Why not use the same bracket flexibly for a wide range of systems? For square and round tube profiles as well as for perforated sheet. The solution to the puzzle is adaptability, which at the same time also adds the advantage of 360° rotation.

You can rotate it and turn it as you like: Clever ideas don't have to be complicated!

E R I N G Ш И С И С И С

Components Work Station

Product Portrait Tool Holders FX	12
Tool Hook FX 24/16 - 12 for Profiles 40 / 45, Slot 8 / 10	14
Tool Hook FX 24/16 - 12 for Tubes D28 / D30	15
Tool Hook FX 66/27-13, Rubberized for Profiles 40 / 45, Slot 8 / 10	16
Tool Hook FX 66/27-13, Rubberized for Tubes D28 / D30	17
Tool Hook FX 66/27 - 13 for Profiles 40 / 45, Slot 8 / 10	18
Tool Hook FX 66/27 - 13 for Tubes D28 / D30	19
Tool Hook FX 7/38 - 24 for Profiles 40 / 45, Slot 8 / 10	20
Tool Hook FX 7/38 - 24 for Tubes D28 / D30	21
Tool Hook FX 59/19 - 24 for Profiles 40 / 45, Slot 8 / 10	22
Tool Hook FX 59/19 - 24 for Tubes D28 / D30	23
Tool Hook FX 17/57 - 24 for Profiles 40 / 45, Slot 8 / 10	24
Tool Hook FX 17/57 - 24 for Tubes D28 / D30	25
Tool Holder FX D80 for Profiles 40 / 45, Slot 8 / 10	26
Tool Holder FX D80 for Tubes D28 / D30	27
Tool Double Hook FX R35 - 67, Rubberized for Profiles 40 / 45, Slot 8 / 10	28
Tool Double Hook FX R35 - 67, Rubberized for Tubes D28 / D30	29
Tool Hook FX R35 - 27, Rubberized for Profiles 40 / 45, Slot 8 / 10	30
Tool Hook FX R35 - 27, Rubberized for Tubes D28 / D30	31
Cloth Clip FX for Profiles 40 / 45, Slot 8 / 10	32
Cloth Clip FX for Tubes D28 / D30	33
Bottle Holder FX for Profiles 40 / 45, Slot 8 / 10	34
Bottle Holder FX for Tubes D28 / D30	35
Tool Tray PARABOL FX for Profiles 40 / 45, Slot 8 / 10	36
Tool Tray PARABOL FX for Tubes D28 / D30	37
Broom Holder FLEX FX 20-30 for Profiles 40 / 45, Slot 8 / 10	38
Broom Holder FLEX FX 20-30 for Tubes D28 / D30	39
Tool Quiver FX D50 for Profiles 40 / 45, Slot 8 / 10	40
Tool Quiver FX D50 for Tubes D28 / D30	41
Bag Cutter FX for Profiles 40 / 45, Slot 8 / 10	42
Bag Cutter FX for Tubes D28 / D30	43
Trapezoidal Blade for Bag Cutter FX	44
Floor Elements	
Product Portrait Gray and Alu Colored Components	45
Trapezoid Base for Pivot Feet, Gray	47
Floor Bracket ZN 120	48
Floor Bracket ZN 120, Adjustable (Set)	49
Floor Bracket ZN 160	50
Floor Bracket ZN 160, Adjustable (Set)	51
Hinges	
Plastic Hinge 20 MINI, Gray	52
Light Plastic Hinge 35 - 40, Gray	53
Plastic Hinge 32 x 60, Gray	54
Plastic Hinge 32 x 100, Double, Gray	55
Heavy-duty Plastic Hinge 30, Gray	56
Heavy-duty Plastic Hinge 40, Gray	57
Connecting Systems	
Connection Plate ST Rectangular 2 Hole, 1 Slot Version	58
Connection Plate ST Rectangular 3 Hole, 1 Slot Version	59
Connection Plate ST Rectangular 4 Hole, 1 Slot Version	60
Steel Connection Angle 20	61
Steel Connection Angle 30	62
Steel Connection Angle 40	63
Handles & Latches	
Handle	64
Cover Elements	
Cover Can for 20 mm Modular Dimension	65

FATH

TOOL HOLDERS FX

FATH Tool Holders FX 360° for aluminum profile, round tube and perforated sheet metal: Arrange and organize the work environment flexibly

- All Tool Holders FX can be rotated 360°
- Easy installation and handling
- Function modules can be combined with all adaptations
- For aluminum profiles, round tubes and tubular frame profiles as well as perforated sheet metal
- Ergonomic tool provision
- Also suitable for heavy tools

HIGHLIGHTS

FATH Tool Holders FX are practical shop floor aids for greater efficiency and order in assembly or production environments. Thanks to the wide range of variants and the high degree of flexibility, you can meet almost any requirement for effective and ergonomic tool provision at your industrial workplace. This creates positive work life and increases productivity.

The adaptability, which at the same time brings the advantage of 360° rotatability, all-**OPTIMAL** ows the use of **ERGONOMICS** FATH Tool Holders FX with a wide variety of systems. Assembly on aluminum profiles, round tubes and tubular frame profiles D28, D30 or D27.6 is completed in a few simple steps. The tool holder with the rotatable slot inserts is fastened laterally in slot 8 or slot 10 with a T-slot nut or a hammer nut on the aluminum profile with a modular dimension of 40 mm or

larger. With modular dimensions 40, the fastening module is flush on the front and thus replaces the cover cap at the same time. On round tubes D28, D30 or D27.6, the installation is carried out via clamping with the integrated screw.

The two housing parts of the mounting module are spring-mounted for quick adjustment of the desired angle. Screw on, turn into position, tighten. Done!

Unique: 360° rotability

All **FATH** Tool Holders FX can be roated 360° in 36 small steps! This enables a straight mounting even on inclined beams.

Thanks to the 360° rotatability, the alignment of the tool holders can be precisely adjusted so that tools and work equipment can be removed conveniently. Stowing also takes place intuitively and without delaying the work processes, even when using larger tools. Numerous function modules are available for this purpose. This enables good ergonomics and increases efficiency - the employees can use the tools with less effort, an straight alignment can be set for each handle and unnecessary fatigue is avoided.

360° ROTABILITY

Functional modules can be interchanged as needed

All **FATH** Tool Holders FX consist of two modules, the attachment module and the functional module. The circular, 36-toothed connection inside the attachment module protects against twisting. Since all **FATH** Tool Holders FX are mounted with the same attachment module, you can exchange and combine the functional modules as needed, regardless of which tool holder support they are attached to – profile, round tube or tubular frame profile and coming soon: also on perforated plates.

Refined and truly chic

FATH Tool Holders FX are both practical as well as refined and attractive in design. Instead of pure steel constructions, the mounting modules as well as brackets and hooks are available in chic shapes and designs. Additionally, bright plastic adaptations and rubberized hooks visually make a nice impression! For square profile, round tube and tubular frame profile available immediately. The perforated sheet metal variant for opening grid 9 x 9 mm (8.7 x 8.7 mm) will follow shortly.



Countless possible applications

All **FATH** Tool Holders FX can be flexibly combined and attached to the profile, round tube or tubular frame profile. With the many different versions of brackets and hooks, countless applications can be implemented and virtually all requirements can be covered. Even larger tools such as torque wrenches or locking bolts can be stored safely and at the same time be within easy reach - simply attach two tool hooks at the appropriate distance. The sturdy tool tray is suitable for heavy offset screwdrivers. The sturdy tool tray is suitable for heavy offset screwdrivers.

The quiver holds small tools such as screwdrivers or similar. The practical cloth clip keeps cleaning and dry cloths within easy reach - or even work clothing when you turn the hook upward. The bag cutter allows cutting without scissors, and the bottle holder keeps liquids handy. This saves a lot of time and ensures efficient work processes.







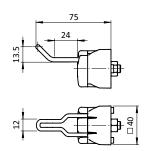


fx.fath24.com

FATH

TOOL HOOK FX 24/16 - 12 FOR PROFILES 40 / 45, SLOT 8 / 10

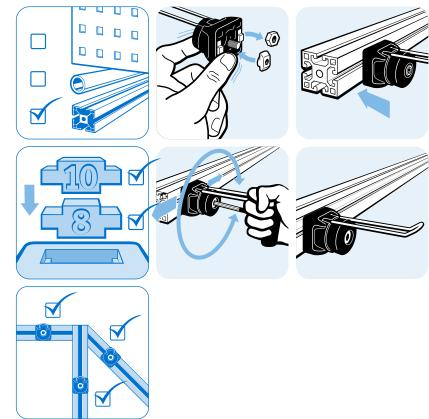
MODEL	Pre-assembled
DESCRIPTION	Ready to use tool hook, 360° turnable, for aluminum profiles To organize work stations
MATERIAL	Holder standard version: Plastic PA, glass ball reinforced Holder ESD electrostatical discharging version: Plastic PA, glass ball reinforced with carbon Wire: Stainless steel SS304 Spring: Spring steel SS313 Screw: Steel Nut: Steel Centering piece: Plastic PA, glass fibre reinforced
SURFACE	Screw: Zinc plated Nut: Zinc plated
COLOR	Holder: See table Centering piece: Black
PACK QUANTITY	1 piece







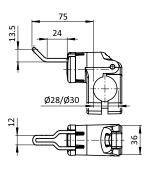
Color	ESD	Weight [g]	Part #
Black		84.5	6TH240NA5020S01
	ESD electrostatical discharging	85.8	6TH240NA5020ESDS01
Gray ≈ RAL 7042		85.8	6TH24074NA5020S01



FATH

TOOL HOOK FX 24/16 - 12 FOR TUBES D28 / D30

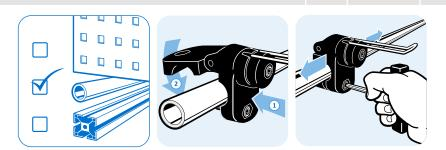
MODEL	Pre-assembled
DESCRIPTION	Ready to use tool hook, 360° turnable, for tubes or tubular frame profiles To organize work stations
MATERIAL	Holder ESD electrostatical discharging version: Plastic PA, glass ball reinforced with carbon Wire: Stainless steel SS304 Spring: Spring steel SS313 Screw: Steel Nut: Steel Centering piece: Plastic PA, glass fibre reinforced
SURFACE	Screw: Zinc plated Nut: Zinc plated
COLOR	Holder: See table
PACK QUANTITY	1 piece
SPECIALS	Other colors on request







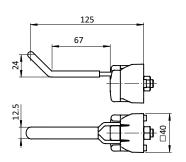
Color	ESD	Weight [g]	Part #
Black	ESD	193.0	6TH2D283A5020ESDS01



FATH

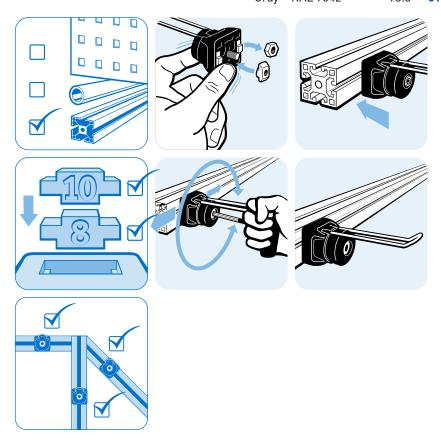
TOOL HOOK FX 66/27-13, RUBBERIZED FOR PROFILES 40 / 45, SLOT 8 / 10

MODEL	Pre-assembled
DESCRIPTION	Ready to use tool hook, 360° turnable, for aluminum profiles To organize work stations
MATERIAL	Holder: Plastic PA, glass ball reinforced Wire: Stainless steel SS304 Spring: Spring steel SS313 Screw: Steel Nut: Steel Centering piece: Plastic PA, glass fibre reinforced
SURFACE	Wire: PVC coated Screw: Zinc plated Nut: Zinc plated
COLOR	Holder: See table Centering piece: Black
PACK QUANTITY	1 piece





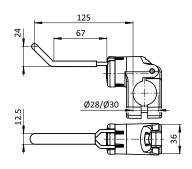
Part #	Weight [g]	Color
6TH240NA903091S01	124.5	Black
6TH24074NA903091S01	95.8	Grav ≈ RAL 7042



FATH

TOOL HOOK FX 66/27-13, RUBBERIZED FOR TUBES D28 / D30

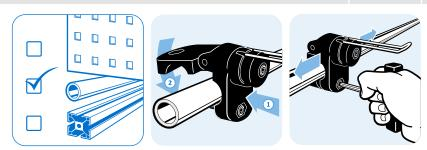
MODEL	Pre-assembled
DESCRIPTION	Ready to use tool hook, 360° turnable, for tubes or tubular frame profiles To organize work stations
MATERIAL	Holder: Plastic PA, glass ball reinforced Wire: Stainless steel SS304 Spring: Spring steel SS313 Screw: Steel Nut: Steel
SURFACE	Wire: PVC coated Screw: Zinc plated Nut: Zinc plated
COLOR	Holder: See table
PACK QUANTITY	1 piece
SPECIALS	Other colors on request







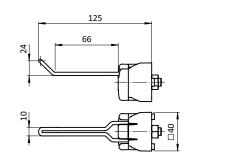
Part #	Weight [g]	Color
6TH2D283A903091S01	221.7	Black



FATH

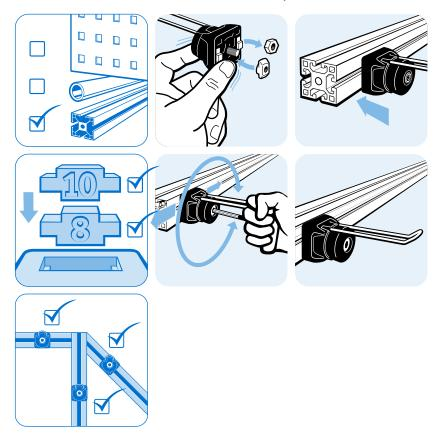
TOOL HOOK FX 66/27 - 13 FOR PROFILES 40 / 45, SLOT 8 / 10

MODEL	Pre-assembled
DESCRIPTION	Ready to use tool hook, 360° turnable, for aluminum profiles To organize work stations
MATERIAL	Holder: Plastic PA, glass ball reinforced Wire: Stainless steel SS304 Spring: Spring steel SS313 Screw: Steel Nut: Steel Centering piece: Plastic PA, glass fibre reinforced
SURFACE	Screw: Zinc plated Nut: Zinc plated
COLOR	Holder: See table Centering piece: Black
PACK QUANTITY	1 piece
SPECIALS	Other colors on request





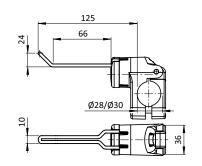
Part #	Weight [g]	Color
6TH240NA9030S01	73.5	Black
6TH24074NA9030S01	73.5	Gray ≈ RAL 7042



FATH

TOOL HOOK FX 66/27 - 13 FOR TUBES D28 / D30

MODEL	Pre-assembled
DESCRIPTION	Ready to use tool hook, 360° turnable, for tubes or tubular frame profiles To organize work stations
MATERIAL	Holder ESD electrostatical discharging version: Plastic PA, glass ball reinforced with carbon Wire: Stainless steel SS304 Spring: Spring steel SS313 Screw: Steel Nut: Steel
SURFACE	Screw: Zinc plated Nut: Zinc plated
COLOR	Holder: See table
PACK QUANTITY	1 piece
SPECIALS	Other colors on request





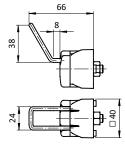


Color	ESD	Weight [g]	Part #
Black	ESD	170.7	6TH2D283A9030ESDS01



TOOL HOOK FX 7/38 - 24 FOR PROFILES 40 / 45, SLOT 8 / 10

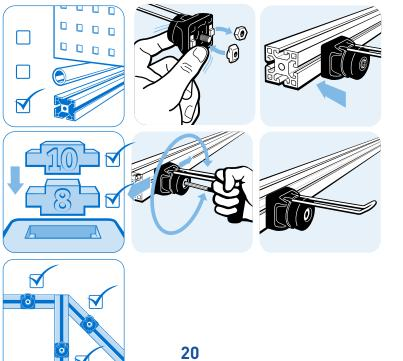
MODEL	Pre-assembled
DESCRIPTION	Ready to use tool hook, 360° turnable, for aluminum profiles To organize work stations
MATERIAL	Holder standard version: Plastic PA, glass ball reinforced Holder ESD electrostatical discharging version: Plastic PA, glass ball reinforced with carbon Wire: Stainless steel SS304 Spring: Spring steel SS313 Screw: Steel Nut: Steel Centering piece: Plastic PA, glass fibre reinforced
SURFACE	Screw: Zinc plated Nut: Zinc plated
COLOR	Holder: See table Centering piece: Black
SET	1 base unit 1 wire retainer 1 wire 1 pressure spring 1 screw DIN EN ISO 4762 (DIN 912) - M8 1 nut DIN 934 - M8 2 centering pieces for slot 8 and slot 10
PACK QUANTITY	
SPECIALS	ther colors on request







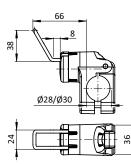
Color	ESD	Weight [g]	Part #
Black		86.5	6TH240NA3040S01
	ESD	87.8	6TH240NA3040ESDS01
Gray ≈ RAL 7042		87.8	6TH24074NA3040S01



FATH

TOOL HOOK FX 7/38 - 24 FOR TUBES D28 / D30

MODEL	Pre-assembled
DESCRIPTION	Ready to use tool hook, 360° turnable, for tubes or tubular frame profiles To organize work stations
MATERIAL	Holder ESD electrostatical discharging version: Plastic PA, glass ball reinforced with carbon Wire: Stainless steel SS304 Spring: Spring steel SS313 Screw: Steel Nut: Steel
SURFACE	Screw: Zinc plated Nut: Zinc plated
COLOR	Holder: See table
PACK QUANTITY	1 piece
SPECIALS	Other colors on request



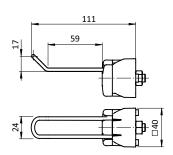




Color	ESD	Weight [g]	Part #
Black	ESD	185.0	6TH2D283A3040ESDS01

TOOL HOOK FX 59/19 - 24 FOR PROFILES 40 / 45, SLOT 8 / 10

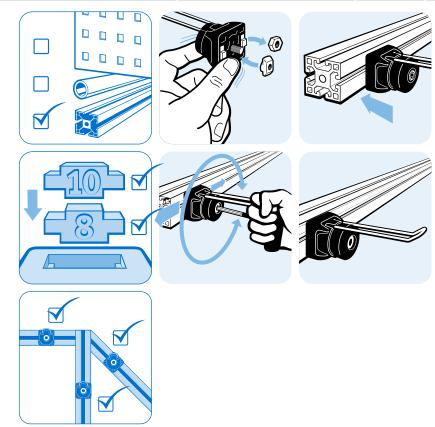
MODEL	Pre-assembled
DESCRIPTION	Ready to use tool hook, 360° turnable, for perforated metals To organize work stations
MATERIAL	Holder standard version: Plastic PA, glass ball reinforced #b Holder ESD electrostatical discharging version: Plastic PA, glass ball reinforced with carbon Wire: Stainless steel SS304 Spring: Spring steel SS313 Screw: Steel Nut: Steel Centering piece: Plastic PA, glass fibre reinforced
SURFACE	Screw: Zinc plated Nut: Zinc plated
COLOR	Holder: See table Centering piece: Black
PACK QUANTITY	1 piece







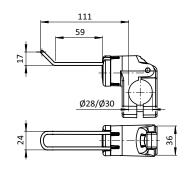
Color	ESD	Weight [g]	Part #
Black		84.5	6TH240NA8020S01
	ESD electrostatical discharging	92.8	6TH240NA8020ESDS01
Gray ≈ RAL 7042		92.8	6TH24074NA8020S01



FATH

TOOL HOOK FX 59/19 - 24 FOR TUBES D28 / D30

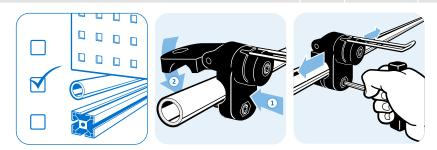
MODEL	Pre-assembled
DESCRIPTION	Ready to use tool hook, 360° turnable, for tubes or tubular frame profiles To organize work stations
MATERIAL	Holder ESD electrostatical discharging version: Plastic PA, glass ball reinforced with carbon Wire: Stainless steel SS304 Spring: Spring steel SS313 Screw: Steel Nut: Steel
SURFACE	Screw: Zinc plated Nut: Zinc plated
COLOR	Holder: See table
PACK QUANTITY	1 piece
SPECIALS	Other colors on request







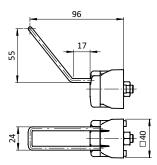
Part #	Weight [g]	ESD	Color
6TH2D283A8020ESDS01	190.0	ESD	Black



TOOL HOOK FX 17/57 - 24 FOR PROFILES 40 / 45, SLOT 8 / 10

MODEL	Pre-assembled
DESCRIPTION	Ready to use tool hook, 360° turnable, for aluminum profiles To organize work stations
MATERIAL	HHolder standard version: Plastic PA, glass ball reinforced Holder ESD electrostatical discharging version: Plastic PA, glass ball reinforced with carbon Wire: Stainless steel SS304 Spring: Spring steel SS313 Screw: Steel Nut: Steel Centering piece: Plastic PA, glass fibre reinforced
SURFACE	Screw: Zinc plated Nut: Zinc plated
COLOR	Holder: See table Centering piece: Black
ΡΔΟΚ ΟΠΔΝΤΙΤΧ	1 niece

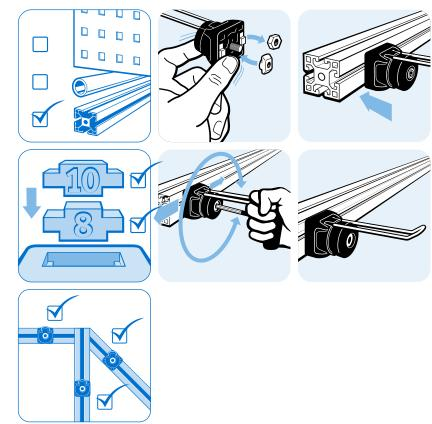
PACK QUANTITY 1 piece







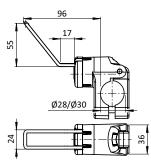
Color	ESD	Weight [g]	Part #
Black		92.3	6TH240NA4060S01
	ESD electrostatical discharging	93.8	6TH240NA4060ESDS01
Gray ≈ RAL 7042		93.8	6TH24074NA4060S01



FATH

TOOL HOOK FX 17/57 - 24 FOR TUBES D28 / D30

MODEL	Pre-assembled
DESCRIPTION	Ready to use tool hook, 360° turnable, for tubes or tubular frame profiles To organize work stations
MATERIAL	Holder ESD electrostatical discharging version: Plastic PA, glass ball reinforced with carbon Wire: Stainless steel SS304 Spring: Spring steel SS313 Screw: Steel Nut: Steel
SURFACE	Screw: Zinc plated Nut: Zinc plated
COLOR	Holder: See table
PACK QUANTITY	1 piece
SPECIALS	Other colors on request







Color	ESD	Weight [g]	Part #
Black	ESD	191.1	6TH2D283A4060ESDS01



TOOL HOLDER FX D80 FOR PROFILES 40 / 45, SLOT 8 / 10

MODEL	Pre-assembled				
DESCRIPTION	Ready to use tool hook, 3 To organize work station	360° turnable, for aluminu Is	m profiles		
MATERIAL	Holder standard version: Plastic PA, glass ball reinforced Holder ESD electrostatical discharging version: Plastic PA, glass ball reinforced with carbon Wire: Stainless steel SS304 Spring: Spring steel SS313 Screw: Steel Nut: Steel Centering piece: Plastic PA, glass fibre reinforced				
SURFACE	Screw: Zinc plated Nut: Zinc plated				
PACK QUANTITY					
SPECIALS	Other colors on request				
97		Ċ		3	
		Color	ESD W	/eight [g]	Part #
	Gray ≈ F	Black ESD electrosta RAL 7042	tical discharging	99.3 100.8 100.8	6TH240ND80501 6TH240ND80ESD501 6TH24074ND80501
				Б	

FATH

TOOL HOLDER FX D80 FOR TUBES D28 / D30

MODEL	Pre-assembled
DESCRIPTION	Ready to use tool hook, 360° turnable, for tubes or tubular frame profiles To organize work stations
MATERIAL	Holder ESD electrostatical discharging version: Plastic PA, glass ball reinforced with carbon Wire: Stainless steel SS304 Spring: Spring steel SS313 Screw: Steel Nut: Steel
SURFACE	Screw: Zinc plated Nut: Zinc plated
COLOR	Holder: See table
PACK QUANTITY	1 piece
SPECIALS	Other colors on request



Color	ESD	Weight [g]	Part #
Black	ESD	99.3	6TH2D283D80ESDS01

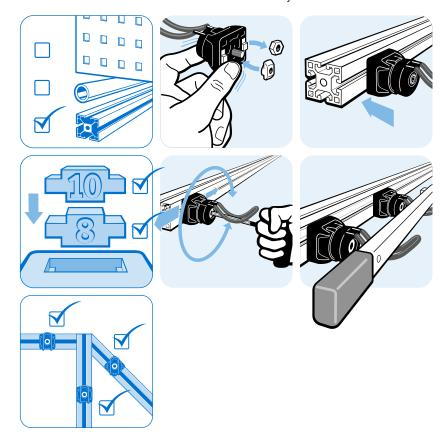
FATH

TOOL DOUBLE HOOK FX R35 - 67, RUBBERIZED FOR PROFILES 40 / 45, SLOT 8 / 10

MODEL	Pre-assembled
DESCRIPTION	Ready to use tool hook, 360° turnable, for aluminum profiles To organize work stations
MATERIAL	Holder: Plastic PA, glass ball reinforced Wire: Stainless steel SS304 Spring: Spring steel SS313 Screw: Steel Nut: Steel Centering piece: Plastic PA, glass fibre reinforced
SURFACE	Wire: PVC coated Screw: Zinc plated Nut: Zinc plated
COLOR	Holder: See table Centering piece: Black
PACK QUANTITY	1 piece



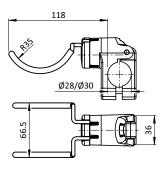
ł	Part #	Weight [g]	Color
	6TH240NR3091S01	127.5	Black
	6TH24074NR3091S01	128.8	Gray ≈ RAL 7042



FATH

TOOL DOUBLE HOOK FX R35 - 67, RUBBERIZED FOR TUBES D28 / D30

MODEL	Pre-assembled
DESCRIPTION	Ready to use tool hook, 360° turnable, for tubes or tubular frame profiles To organize work stations
MATERIAL	Holder: Plastic PA, glass ball reinforced Wire: Stainless steel SS304 Spring: Spring steel SS313 Screw: Steel Nut: Steel
SURFACE	Wire: PVC coated Screw: Zinc plated Nut: Zinc plated
COLOR	Holder: See table
PACK QUANTITY	1 piece
SPECIALS	Other colors on request





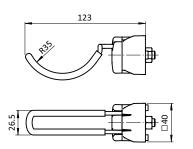


Color	Weight [g]	Part #
Black	226.0	6TH2D283R3091S01



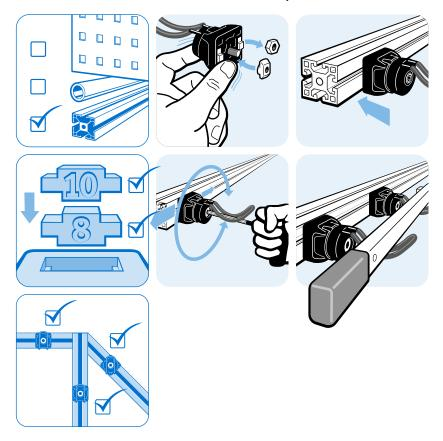
TOOL HOOK FX R35 - 27, RUBBERIZED FOR PROFILES 40 / 45, SLOT 8 / 10

MODEL	Pre-assembled
DESCRIPTION	Ready to use tool hook, 360° turnable, for aluminum profiles To organize work stations
MATERIAL	Holder: Plastic PA, glass ball reinforced Wire: Stainless steel SS304 Spring: Spring steel SS313 Screw: Steel Nut: Steel Centering piece: Plastic PA, glass fibre reinforced
SURFACE	Wire: PVC coated Screw: Zinc plated Nut: Zinc plated
COLOR	Holder: See table Centering piece: Black
PACK QUANTITY	1 piece
SPECIALS	Other colors on request





Part #	Weight [g]	Color
6TH240NR4091S01	132.5	Black
6TH24074NR4091S01	134.8	Gray ≈ RAL 7042

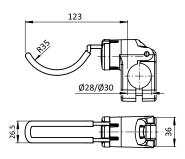


FATH

FATH

TOOL HOOK FX R35 - 27, RUBBERIZED FOR TUBES D28 / D30

MODEL	Pre-assembled
DESCRIPTION	Ready to use tool hook, 360° turnable, for tubes or tubular frame profiles
	To organize work stations
MATERIAL	Holder: Plastic PA, glass ball reinforced
	Wire: Stainless steel SS304
	Spring: Spring steel SS313
	Screw: Steel
	Nut: Steel
SURFACE	Wire: PVC coated
	Screw: Zinc plated
	Nut: Zinc plated
COLOR	Holder: See table
PACK QUANTITY	1 piece
SPECIALS	Other colors on request







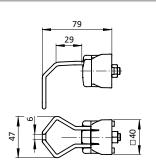
Color	Weight [g]	Part #
Black	230.0	6TH2D283R4091S01



FATH

CLOTH CLIP FX FOR PROFILES 40 / 45, SLOT 8 / 10

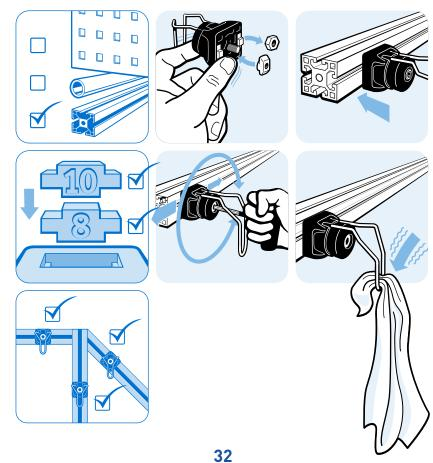
MODEL	Pre-assembled
DESCRIPTION	Ready to use tool hook, 360° turnable, for aluminum profiles To organize work stations
MATERIAL	Holder standard version: Plastic PA, glass ball reinforced Holder ESD electrostatical discharging version: Plastic PA, glass ball reinforced with carbo Wire: Stainless steel SS304 Spring: Spring steel SS313 Screw: Steel Nut: Steel Centering piece: Plastic PA, glass fibre reinforced
SURFACE	Screw: Zinc plated Nut: Zinc plated
COLOR	Holder: See table Centering piece: Black
PACK QUANTITY	1 piece







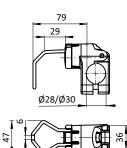
Color	ESD	Weight [g]	Part #
Black		93.5	6TH240NG5050S01
	ESD electrostatical discharging	94.8	6TH240NG5050ESDS01
Gray ≈ RAL 7042		94.8	6TH24074NG5050S01



FATH

CLOTH CLIP FX FOR TUBES D28 / D30

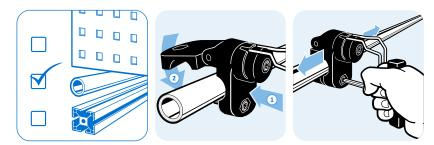
MODEL	Pre-assembled
DESCRIPTION	Ready to use tool hook, 360° turnable, for tubes or tubular frame profiles To organize work stations
MATERIAL	Holder ESD electrostatical discharging version: Plastic PA, glass ball reinforced with carbon Wire: Stainless steel SS304 Spring: Spring steel SS313 Screw: Steel Nut: Steel
SURFACE	Screw: Zinc plated Nut: Zinc plated
COLOR	Holder: See table
PACK QUANTITY	1 piece
SPECIALS	Other colors on request







Color	ESD	Weight [g]	Part #
Black	ESD	192.0	6TH2D283G5050ESDS01



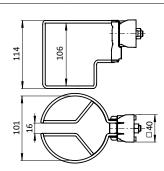
SOLUTIONS FOR INDUSTRIAL ECOSYSTEMS

Engineering Components | Components Work Station

FATH

BOTTLE HOLDER FX FOR PROFILES 40 / 45, SLOT 8 / 10


MODEL	Pre-assembled
DESCRIPTION	Ready to use tool hook, 360° turnable, for aluminum profiles To organize work stations
MATERIAL	Holder: Plastic PA, glass ball reinforced Wire: Stainless steel SS304 Spring: Spring steel SS313 Screw: Steel Nut: Steel Centering piece: Plastic PA, glass fibre reinforced
SURFACE	Screw: Zinc plated Nut: Zinc plated
COLOR	Holder: See table Centering piece: Black
PACK QUANTITY	1 piece
SPECIALS	Other colors on request







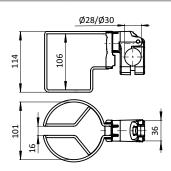
Color	Weight [g]	Part #
Black	186.2	6TM840ND100S01
Gray ≈ RAL 7042	186.2	6TM84074ND100S01



FATH

BOTTLE HOLDER FX FOR TUBES D28 / D30

MODEL	Pre-assembled
DESCRIPTION	Ready to use tool hook, 360° turnable, for tubes or tubular frame profiles To organize work stations
MATERIAL	Holder: Plastic PA, glass ball reinforced Wire: Stainless steel SS304 Spring: Spring steel SS313 Screw: Steel Nut: Steel
SURFACE	Screw: Zinc plated Nut: Zinc plated
COLOR	Holder: See table
PACK QUANTITY	1 piece
SPECIALS	Other colors on request

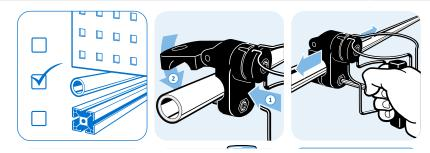






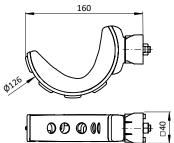
 Color
 Weight [g]
 Part #

 Black
 283.4
 6TM8D283D100501



TOOL TRAY PARABOL FX FOR PROFILES 40 / 45, SLOT 8 / 10

MODEL	Pre-assembled
DESCRIPTION	Ready to use tool hook, 360° turnable, for aluminum profiles To organize work stations
MATERIAL	Tool tray standard version: Plastic PA, glass ball reinforced Tool tray ESD electrostatical discharging version: Plastic PA, glass ball reinforced with carbon Tray inserts standard version: Plastic TPE, ≈ 70 Shore A Tray inlay ESD electrostatical discharging version: Plastic TPE, ≈ 80 Shore A, with carbon #b Spring: Spring steel SS313 Washer: Steel Screw: Steel Nut: Steel Centering piece: Plastic PA, glass fibre reinforced
SURFACE	Screw: Zinc plated Nut: Zinc plated
COLOR	Holder: See table Centering piece: Black
PACK QUANTITY	1 piece
SPECIALS	Other colors on request





Color		ESD	Weight [g]	Part #
Black			226.0	6TM840NV12591S01
	ESD electrostatical disc	charging	218.0	6TM840NV12591ESDS01
		EN OF		
N N				
				©2022 fath24.com

FATH

TOOL TRAY PARABOL FX FOR TUBES D28 / D30

MODEL	Pre-assembled
DESCRIPTION	Ready to use tool hook, 360° turnable, for tubes or tubular frame profiles To organize work stations
MATERIAL	Tool tray ESD electrostatical discharging version: Plastic PA, glass ball reinforced with carbon Tray inserts standard version: Plastic TPE, ≈ 70 Shore A #b Tray inlay ESD electrostatical discharging version: Plastic TPE, ≈ 80 Shore A, with carbon Spring: Spring steel SS313 Washer: Steel Screw: Steel Nut: Steel
SURFACE	Screw: Zinc plated Nut: Zinc plated
COLOR	Holder: See table
PACK QUANTITY	1 piece
SPECIALS	Other colors on request



FATH

BROOM HOLDER FLEX FX 20-30 FOR PROFILES 40 / 45, SLOT 8 / 10

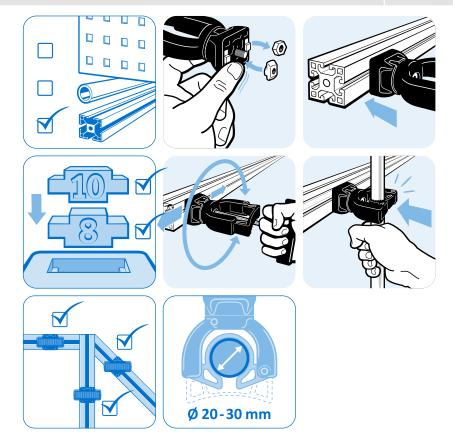
MODEL	Pre-assembled
DESCRIPTION	Ready to use tool hook, 360° turnable, for aluminum profiles To organize work stations
MATERIAL	Broom holder: Plastic PA, glass ball reinforced Retaining strap FLEX: Plastic TPE Bushings: Steel Screws for retaining strap: Steel Spring: Spring steel SS313 Screw: Steel Nut: Steel Centering piece: Plastic PA, glass fibre reinforced
SURFACE	Screw: Zinc plated Nut: Zinc plated
COLOR	Holder: See table Retaining strap: Black Centering piece: Black
PACK QUANTITY	1 piece
SPECIALS	Other colors on request

SPECIALS Other colors on request



 Color
 Weight [g]
 Part #

 Black
 113.0
 6TM840NX2030501



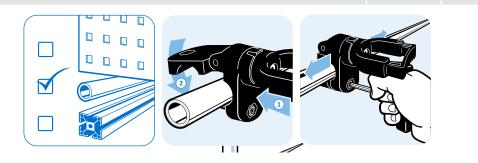
FATH

BROOM HOLDER FLEX FX 20-30 FOR TUBES D28 / D30

MODEL	Pre-assembled
DESCRIPTION	Ready to use tool hook, 360° turnable, for tubes or tubular frame profiles To organize work stations
MATERIAL	Broom holder: Plastic PA, glass ball reinforced Retaining strap FLEX: Plastic TPE Bushings: Steel Screws for retaining strap: Steel Spring: Spring steel SS313 Screw: Steel Nut: Steel
SURFACE	Screw: Zinc plated Nut: Zinc plated
COLOR	Holder: See table Retaining strap: Black
PACK QUANTITY	1 piece
SPECIAL S	Other colors on request

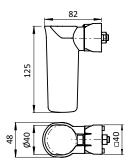
SPECIALS Other colors on request





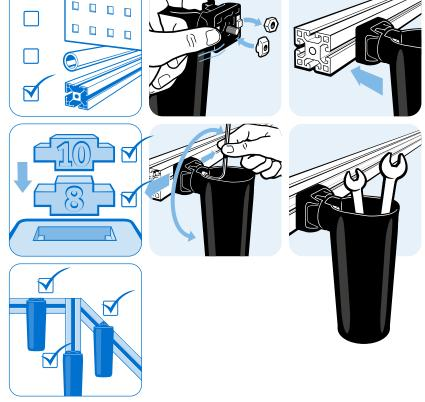
TOOL QUIVER FX D50 FOR PROFILES 40 / 45, SLOT 8 / 10

MODEL	Pre-assembled
DESCRIPTION	Ready to use tool hook, 360° turnable, for aluminum profiles To organize work stations
MATERIAL	Holder ESD electrostatical discharging version: Plastic PA, glass ball reinforced with carbon Quiver ESD electrostatical discharging version: Plastic PA, carbon fibre reinforced Spring: Spring steel SS313 Screw: Steel Nut: Steel Centering piece: Plastic PA, glass fibre reinforced
SURFACE	Screw: Zinc plated Nut: Zinc plated
COLOR	Holder: See table Centering piece: Black
PACK QUANTITY	1 piece
SPECIALS	Other colors on request





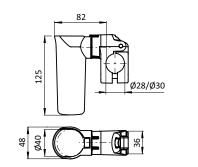
Color		ESD	Weight [g]	Part #
Black	ESD electrostatic	al discharging	144.0	6T40Q5040ESDS01



FATH

TOOL QUIVER FX D50 FOR TUBES D28 / D30

MODEL	Pre-assembled
DESCRIPTION	Ready to use tool hook, 360° turnable, for perforated metals To organize work stations
MATERIAL	Holder ESD electrostatical discharging version: Plastic PA, glass ball reinforcred with carbon Quiver ESD electrostatical discharging version: Plastic PA, carbon fibre reinforced Spring: Spring steel SS313 Screw: Steel Nut: Steel
SURFACE	Screw: Zinc plated Nut: Zinc plated
COLOR	Holder: See table
PACK QUANTITY	1 piece
SPECIALS	Other colors on request



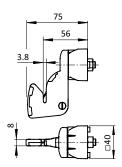


Color	ESD	Weight [g]	Part #
Black	ESD	239.0	6TD283Q5040ESDS01

FATH

BAG CUTTER FX FOR PROFILES 40 / 45, SLOT 8 / 10

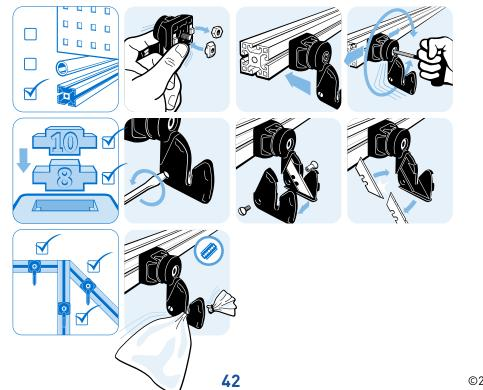
MODEL	Pre-assembled
DESCRIPTION	Ready to use bag cutter, changeable blade, 360° turnable, for aluminum profiles To organize work stations
MATERIAL	Bag cutter standard version: Plastic PA, glass ball reinforced Bag cutter ESD electrostatical discharging version: Plastic PA, carbon fibre reinforced Trapezoidal blade: Carbon steel Spring: Spring steel SS313 Countersunk screw: Brass Sleeve nut: Brass Screw: Steel Nut: Steel Centering piece: Plastic PA, glass fibre reinforced
SURFACE	Counter sunk screw: Nickel plated Sleeve nut: Nickel plated Screw: Zinc plated Nut: Zinc plated
COLOR	Base unit: See table Centering piece: Black
PACK QUANTITY	1 piece
SPECIALS	Other colors on request
TIP	Compatible Trapezoidal Blade for Bag Cutter see 061TF91S01







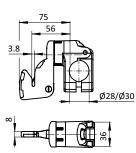
Color	ESD	Weight [g]	Part #
Black		98.2	6TM840NF91S01
	ESD electrostatical discharging	103.6	6TM840NF91ESDS01
Gray ≈ RAL 7042		103.6	6TM840NF74S01



FATH

BAG CUTTER FX FOR TUBES D28 / D30

MODEL	Pre-assembled
DESCRIPTION	Ready to use bag cutter, changeable blade, 360° turnable, forfor tubes or tubular frame profiles and perforated metal To organize work stations
MATERIAL	Bag cutter standard version: Plastic PA, glass ball reinforced Bag cutter ESD electrostatical discharging version: Plastic PA, carbon fibre reinforced Trapezoidal blade: Carbon steel Spring: Spring steel SS313 Countersunk screw: Brass Sleeve nut: Brass Screw: Steel Nut: Steel
SURFACE	Counter sunk screw: Nickel plated Sleeve nut: Nickel plated Screw: Zinc plated Nut: Zinc plated
COLOR	Holder: See table
PACK QUANTITY	1 ріесе
SPECIALS	Other colors on request
TIP	Compatible Trapezoidal Blade for Bag Cutter see 061TF91S01







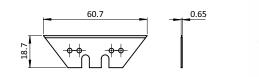
Color	ESD	Weight [g]	Part #
Black	ESD	200.8	6TM8D283F91ESDS01

Engineering Components | Components Work Station

FATH

TRAPEZOIDAL BLADE FOR BAG CUTTER FX

MODEL	Carbon steel
DESCRIPTION	To replace the blade on the bag cutter
MATERIAL	Carbon steel
PACK QUANTITY	10 pieces
TIP	Compatible Bag Cutter for Profiles 40 / 45, Slot 8 / 10 see 6TM840NF91S01 Compatible Bag Cutter for Tubes D28 / D30 see 6TM8D283F91ESDS01 Compatible Bag Cutter for Square Holes 9 x 9 (8.7 x 8.7) see 6TP38F91ESDS01







Weight [g]	Part #
45.7	061TF91S01

GRAY AND ALU COLORED COMPONENTS

That certain something extra: Gray and Alu Colored Components from FATH create a subtle contrast with a high-quality look

- High-quality appearance due to surface finishing
- Consistent color harmony for a valuable appearance
- Matches natural anodized surfaces
- More safety
- Resistant to aging and easy to clean
- Motivating work environment

Mechanical engineering components are usually functional, proven a million times over and simple in finish. When used in concealed applications, nothing more is usually required. But there are also applications where design plays a role. In this case, the Gray and Alucolored Components from **FATH** come into play - they offer a high-quality and harmonious look thanks to the subtle contrast with the profile.

Particularly in costintensive plant engineering, this plus in aesthetics compared to the high-contrast industrial look is a decisive detail with which manufacturers can stand out in the market. That certain something extra that visibly reflects the care and quality in manufacturing. **FATH**'s main components are available in gray plastic or with an aluminum-colored coating.

AESTHETIC SURFACE FINISHING

HIGHLIGHTS

More harmony and safety in the working environment

Also, in the manufacturing area, a good appearance serves not only the exterior - a working environment that is visually appealing contributes to the motivation of employees. By using different colors, you can also increase safety. If you consistently use gray plastic components as standard, black ESD components can be visually distinguished directly at first glance.

A VISUAL HIGHLIGHT

Tone on tone

FATH components in standard gray correspond to the color RAL 7042 Traffic gray A. Components which only fit the profile system with modular dimension B30, slot 8 and modular dimension B40 or B45, slot 10 are also available in the color RAL 7035 Light gray.

DESIGN MEETS TECHNOLOGY

46

Chic to Alu

Sometimes it just has to be more. The aluminum-colored components of **FATH** are color-coordinated with aluminum profiles with a natural anodized surface and perfectly match their look and texture. They thus create a consistent and pleasant color harmony. And all this with full technical performance.



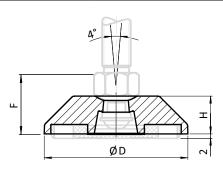


Engineering Components | Floor Elements

FATH

TRAPEZOID BASE FOR PIVOT FEET, GRAY

MODEL	Zinc die-cast
DESCRIPTION	A leveling foot for strong positioning on slightly uneven floors
MATERIAL	Zinc die-cast
SURFACE	Powder coated
COLOR	Gray ≈ RAL 9006
PACK QUANTITY	10 pieces
SPECIALS	Other sizes, glued anti-slip plate on request As factory assembled leveling foot on request
TIP	Compatible Threaded Rod see 098AM12066M, Compatible Nut see 4DIN439BM5M et sq., Compatible Anti-Slip Plate 098AG050







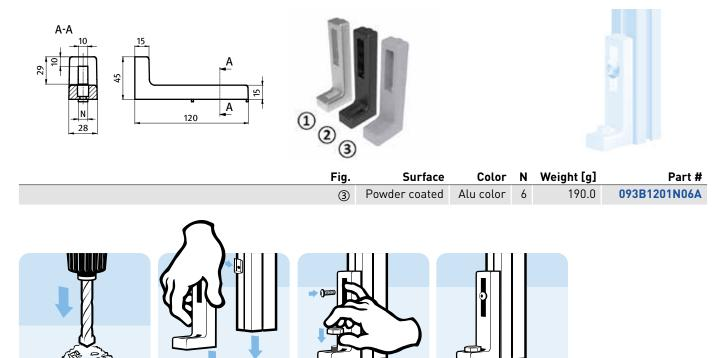
Base	D [mm]	H [mm]	Max. Load [kg]	F [mm]	Weight [g]	Part #
60	59	18	2500	31.0	115.6	098AI060ZA
80	76	20	3000	33.0	201.3	098AI080ZA



FATH

FLOOR BRACKET ZN 120

MODEL	Zinc die-cast, profile 30 and up
DESCRIPTION	To securely fix aluminum profiles to the floor
MATERIAL	Floor bracket: Zinc die-cast
SURFACE	Floor bracket: Powder coated
COLOR	Alu color
PACK QUANTITY	10 pieces
SPECIALS	Other surfaces, other colors on request

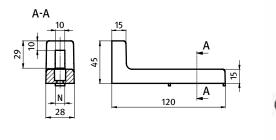


FATH

FLOOR BRACKET ZN 120, ADJUSTABLE (SET)

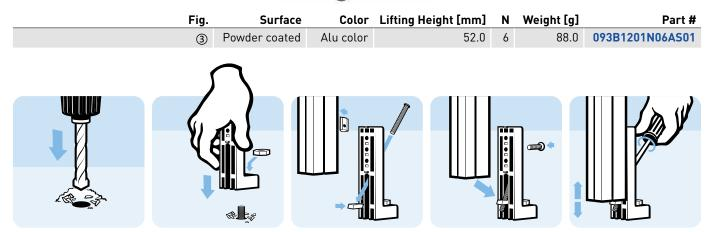
MODEL	Zinc die-cast, profile 30 and up
DESCRIPTION	To fix aluminum profiles to the floor vertically adjustable; with adjustment screw and threaded plate
MATERIAL	Floor bracket: Zinc die-cast
SURFACE	Floor bracket: Powder coated
COLOR	Alu color
SET	1 floor bracket 120, 1 adjusting screw, 1 adjusting plate
PACK QUANTITY	10 sets
CDEOLAL C	

SPECIALS Other surfaces, other colors on request









FATH

FLOOR BRACKET ZN 160

MODEL	
MODEL	Zinc die-cast, profile 40 and up
DESCRIPTION	To securely fix aluminum profiles to the floor
MATERIAL	Floor bracket: Zinc die-cast
SURFACE	Floor bracket: Powder coated
COLOR	Alu color
PACK QUANTITY	10 pieces
SPECIALS	Other surfaces, other colors on request

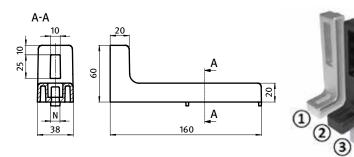
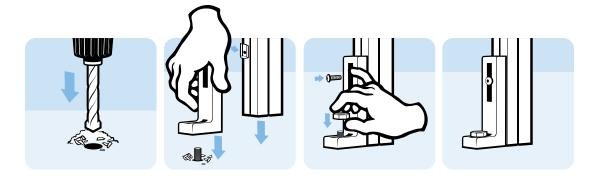


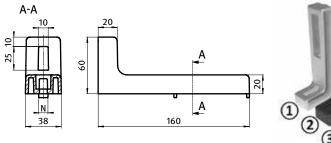


Fig.	Surface	Color	Ν	Weight [g]	Part #
3	Powder coated	Alu color	8	110.0	093B1601N08A



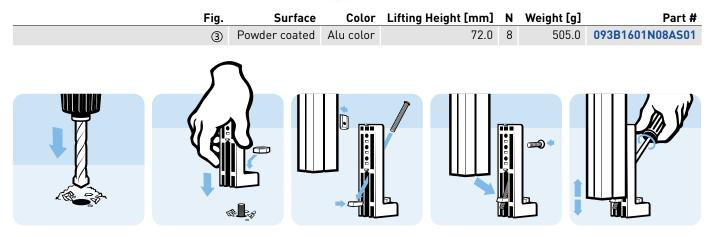
FLOOR BRACKET ZN 160, ADJUSTABLE (SET)

MODEL	Zinc die-cast, profile 40 and up
DESCRIPTION	To fix aluminum profiles to the floor vertically adjustable; with adjustment screw and threaded plate
MATERIAL	Floor bracket: Zinc die-cast Assembly set: Steel
SURFACE	Floor bracket: Powder coated Assembly set: Zinc plated
COLOR	Alu color
SET	1 floor bracket 160, 1 adjusting screw, 1 adjusting plate
PACK QUANTITY	10 sets
SPECIALS	Other surfaces, other colors on request







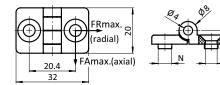


Engineering Components | Hinges

FATH

PLASTIC HINGE 20 MINI, GRAY

MODEL	Non-detachable
DESCRIPTION	To hinge panels or aluminum profiles
MATERIAL	Wings: Plastic PA, glass fiber reinforced Bolt: Stainless steel
COLOR	Gray ≈ RAL 7042
FASTENING	From the front, using M5 countersunk screws
PACK QUANTITY	10 pieces
SPECIALS	ESD electrostatical discharging, other colors on request








N	FA _{max} [N]	FR _{max} [N]	Weight [g]	Part #
	240	300		095022F00S03
5	240	300	5.0	095022F05S03
6	240	300	5.0	095022F06S03

LIGHT PLASTIC HINGE 35 - 40, GRAY

MODEL	Non-detachable
DESCRIPTION	To hinge panels or aluminum profiles
MATERIAL	Wings: Plastic PA, glass fiber reinforced Bolt: Stainless steel
COLOR	Gray ≈ RAL 7042
FASTENING	From the front, using M6 lens or socket head screws
PACK QUANTITY	10 pieces
SPECIALS	ESD electrostatical discharging, other colors on request



Part #

095020RS02

200


21.0

100

PLASTIC HINGE 32 X 60, GRAY

MODEL	Detachable
DESCRIPTION	To connect aluminum profiles
MATERIAL	Wings: Plastic PA, glass fiber reinforced Bolt: Stainless steel
COLOR	Gray ≈ RAL 7042
PACK QUANTITY	10 pieces
SPECIALS	ESD electrostatical discharging, other sizes, other colors on request

R: Right 8

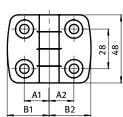


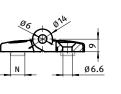
PLASTIC HINGE 32 X 100, DOUBLE, GRAY

MODEL	Detachable									
DESCRIPTION	To connect aluminum profi	Fo connect aluminum profiles								
MATERIAL	Wings: Plastic PA, glass fit Bolt: Stainless steel	/ings: Plastic PA, glass fiber reinforced olt: Stainless steel								
COLOR	Gray ≈ RAL 7042	Gray ≈ RAL 7042								
FASTENING	From the front, using M6 co	ountersunk screws								
PACK QUANTITY	10 pieces									
SPECIALS	ESD electrostatical discha	rging, other sizes, other	colors o	n request						
FRmax. (radial) FAmax.(axial)	40.4 N Ø 6.4 FRmax. M (radial) M 40.4 100.4	tot	•		6					
		N	FA _{ma}	<u>, [N] FR</u>	_{ax} [N]	Weight [g]	Part #			
		8		100	200	34.0	095020DS01			

HEAVY-DUTY PLASTIC HINGE 30, GRAY

MODEL	Non-detachable
DESCRIPTION	To hinge panels or aluminum profiles; each side has two holes for centering bolts
MATERIAL	Wings: Plastic PA, glass fiber reinforced Bolt: Stainless steel Assembly set: Steel
SURFACE	Bolt: Plain Assembly set: Zinc plated
COLOR	Wings: Gray ≈ RAL 7004
ASSEMBLY SET 1	2 screws DIN 7991 - M6 x 16, 2 hammer nuts slot 8 - M6
ASSEMBLY SET 2	1 screw DIN 7991 - M6 x 16, 1 hammer nut slot 8 - M6, 1 screw DIN 7991 - M6 x 18, 1 hammer nut slot 10 - M6
FASTENING	From the front, using M6 countersunk screws
PACK QUANTITY	10 pieces
SPECIALS	ESD electrostatical discharging, other sizes, other colors on request

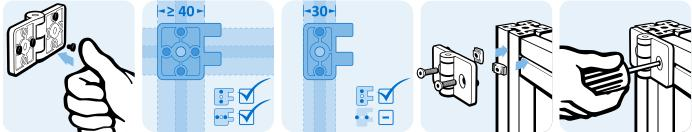






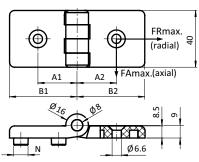


Version	Combination	A1 [mm]	A2 [mm]	B1 [mm]	B2 [mm]	Ν	FA _{max} [N]	FR _{max} [N]	Weight [g]	Part #
	30 / 30	17.5	17.5	30.0	30.0		150.0	280.0	36.0	095KS3030F00S01
	30 / 30	17.5	17.5	30.0	30.0	8	150.0	280.0	37.0	095KS3030F08S03
	30 / 40	17.5	22.5	30.0	39.0		150.0	280.0	38.0	095KS3040F00S01
	30 / 40	17.5	22.5	30.0	39.0	8	150.0	280.0	39.0	095KS3040F08S01
	30 / 40	17.5	22.5	30.0	39.0	8/10	150.0	280.0	39.0	095KS3040F0810S02
	30 / 45	17.5	25.0	30.0	45.0		150.0	280.0	39.0	095KS3045F00S02
	30 / 45	17.5	25.0	30.0	45.0	8/10	150.0	280.0	40.0	095KS3045F0810S03
	30 / 60	17.5	32.5	30.0	60.0		130.0	280.0	43.0	095KS3060F00S01
	30 / 60	17.5	32.5	30.0	60.0	8/10	130.0	280.0	44.0	095KS3060F0810S02
With assembly set 1	30 / 30	17.5	17.5	30.0	60.0	8	150.0	280.0	42.0	095KS3030F08S04
With assembly	30 / 40	17.5	22.5	30.0	39.0	8/10	150.0	280.0	44.0	095KS3040F0810S03
set 2	30 / 45	17.5	25.0	30.0	45.0	8/10	150.0	280.0	45.0	095KS3045F0810S04
	30 / 60	17.5	32.5	30.0	60.0	8/10	130.0	280.0	49.0	095KS3060F0810S03



HEAVY-DUTY PLASTIC HINGE 40, GRAY

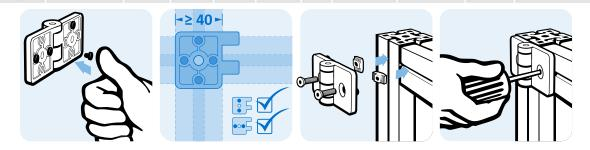
MODEL	Non-detachable
DESCRIPTION	To hinge panels or aluminum profiles; each side has two holes for centering bolts
MATERIAL	Wings: Plastic PA, glass fiber reinforced Bolt: Stainless steel Assembly set: Steel
SURFACE	Bolt: Plain Assembly set: Zinc plated
COLOR	Wings: Gray ≈ RAL 7004
ASSEMBLY SET	2 screws DIN 7991 - M6 x 18, 2 hammer nuts slot 10 - M6
FASTENING	From the front, using M6 countersunk screws
PACK QUANTITY	10 pieces
SPECIALS	ESD electrostatical discharging, other colors on request







t Part#	Weigh <u>t</u>			N	B2	B1	A2	A1	Combination	Version
	[g]	FR _{max} [N]	FA _{max} [N]	IN	[mm]	[mm]	[mm]	[mm]	Compination	Version
0 095KS4040F00S01	40.0	280.0	150.0		39.0	39.0	22.5	22.5	40 / 40	
0 095KS4040F08S01	42.0	280.0	150.0	8	39.0	39.0	22.5	22.5	40 / 40	
0 095KS4040F0810S01	43.0	280.0	150.0	8 / 10	39.0	39.0	22.5	22.5	40 / 40	
0 095KS4040F10S02	43.0	280.0	150.0	10	39.0	39.0	22.5	22.5	40 / 40	
0 095KS4045F00S01	41.0	280.0	150.0		45.0	39.0	25.0	22.5	40 / 45	
0 095KS4045F0810S01	43.0	280.0	150.0	8 / 10	45.0	39.0	25.0	22.5	40 / 45	
0 095KS4045F10S01	45.0	280.0	150.0	10	45.0	39.0	25.0	22.5	40 / 45	
0 095KS4060F00S01	45.0	280.0	130.0		60.0	39.0	32.5	22.5	40 / 60	
0 095KS4060F0810S01	48.0	280.0	130.0	8 / 10	60.0	39.0	32.5	22.5	40 / 60	
0 095KS4060F10S01	49.0	280.0	130.0	10	60.0	39.0	32.5	22.5	40 / 60	
0 095KS4040F10S01	50.0	280.0	150.0	10	39.0	39.0	22.5	22.5	40 / 40	incl. assembly set



Engineering Components | Connecting Systems

FATH

CONNECTION PLATE ST RECTANGULAR 2 HOLE, 1 SLOT VERSION

MODEL	Steel, profile 20 and up
DESCRIPTION	To connect two aluminum profiles
MATERIAL	Steel
SURFACE	Powder coated
COLOR	Alu color
FASTENING	Countersunk screws
PACK QUANTITY	10 pieces
SPECIALS	Other surfaces, other colors on request

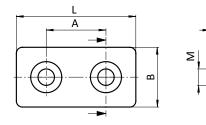






Fig.	Surface	Color	A [mm]	B [mm]	H [mm]	L [mm]	for Screw	Weight [g]	Part #
2	Powder coated	Alu color	20.0	20.0	3.0	40.0	2x M5	16.7	093V2040A
2	Powder coated	Alu color	30.0	30.0	3.0	60.0	2x M6	37.3	093V3060A
2	Powder coated	Alu color	40.0	40.0	5.0	80.0	2x M8	110.2	093V4080A
2	Powder coated	Alu color	45.0	45.0	5.0	90.0	2x M8	147.0	093V4590A

FATH

CONNECTION PLATE ST RECTANGULAR 3 HOLE, 1 SLOT VERSION

MODEL	Steel, Profile 20 and up
DESCRIPTION	To connect two aluminum profiles
MATERIAL	Steel
SURFACE	Powder coated
COLOR	Alu color
PACK QUANTITY	10 pieces
SPECIALS	Other surfaces, other colors on request




Fig.	Surface	Color	A [mm]	B [mm]	H [mm]	L [mm]	for Screw	Weight [g]	Part #
2	Powder coated	Alu color	2x 30.0	30.0	4.0	90.0	3x M6	76.6	093V3090A
2	Powder coated	Alu color	2x 40.0	40.0	5.0	120.0	3x M8	172.4	093V40120A

Engineering Components | Connecting Systems

FATH

CONNECTION PLATE ST RECTANGULAR 4 HOLE, 1 SLOT VERSION

MODEL	Steel, Profile 20 and up
DESCRIPTION	To connect two aluminum profiles
MATERIAL	Steel
SURFACE	Powder coated
COLOR	Alu color
PACK QUANTITY	10 pieces
SPECIALS	Other surfaces, other colors on request

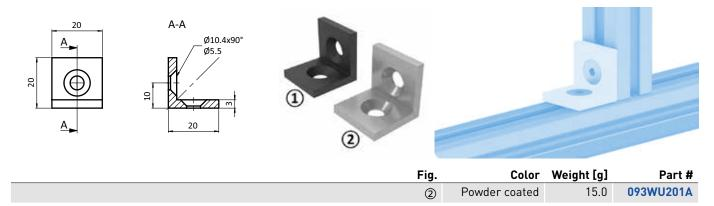


Engineering Components | Connecting Systems

FATH

STEEL CONNECTION ANGLE 20

MODEL	Steel, profile 20 and up
DESCRIPTION	To connect two aluminum profiles at right angles
MATERIAL	Steel
SURFACE	Powder coated
COLOR	Alu color
PACK QUANTITY	10 pieces
SPECIALS	Other surfaces on request

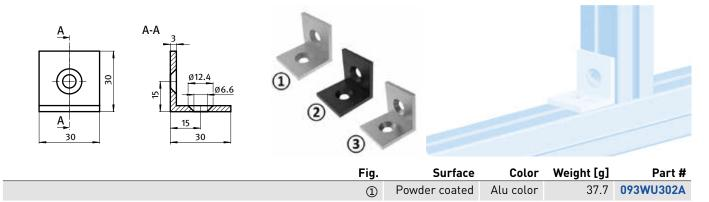


Engineering Components | Connecting Systems

FATH

STEEL CONNECTION ANGLE 30

MODEL	Steel, profile 30 and up
	To connect two aluminum profiles at right angles
MATERIAL	Steel
SURFACE	Powder coated
COLOR	Alu color
PACK QUANTITY	10 pieces
SPECIALS	Other surfaces on request

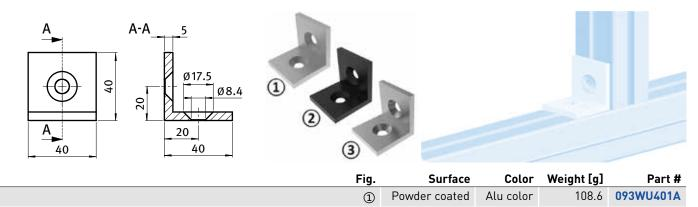


Engineering Components | Connecting Systems

FATH

STEEL CONNECTION ANGLE 40

MODEL	Steel, profile 40 and up
DESCRIPTION	To connect two aluminum profiles at right angles
MATERIAL	Steel
SURFACE	Powder coated
COLOR	Alu color
PACK QUANTITY	10 pieces
SPECIALS	Other surfaces on request



Engineering Components | Handles & Latches

FATH

HANDLE

MODEL	Plastic PA, 120 and 160 mm
DESCRIPTION	To mount on doors, flaps and aluminum profiles
MATERIAL	Plastic PA, glass fibre reinforced
COLOR	Gray
FASTENING	From the front with hexagon cap screws or socket head screws, or from the back using M8 hexagon nuts and bolts
PACK QUANTITY	10 pieces
SPECIALS	Other colors on request

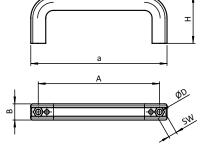





Fig.	Version	Color	A [mm]	B [mm]	H [mm]	ØD [mm]	sw	for Screw	a [mm]	Weight [g]	Part #
1	120.0	Gray ≈ RAL 7042	120.0	16.0	48.0	5.3	8.5	M5	134.0	30.0	092012501
1	160.0	Gray ≈ RAL 7042	160.0	28.0	60.0	8.5	14.0	M8	188.0	91.4	092017S05
2	Cover cap 120	Gray ≈ RAL 7042								5.7	092019501
2	Cover cap 160	Gray ≈ RAL 7042								21.4	092018505

FATH

COVER CAP FOR 20 MM MODULAR DIMENSION


MODEL	20 mm Modular Dimension
DESCRIPTION	To cover the end of the profile
MATERIAL	Plastic PA, glass fibre reinforced
COLOR	Gray
PACK QUANTITY	10 / 100 pieces
SPECIALS	ESD electrostatical discharging, other sizes, other colors on request




Visual Management Label for Windows Inserting Boxes 68 Dolly for SLC 600 x 400, with 4 Swivel Casters 72 **Material Flow** Dolly for SLC 600 x 400, with 2 Swivel and 2 Fixed Casters 73 Adapter Pallet for Dollies 76 Extrusion Profile Pallet 18 80 FIFO Monorail Rail 40 83 Monorail Angle Connector for Posts (Set) 84 Monorail Angle Connector for Post Support Struts (Set) 85

LABEL FOR WINDOWS INSERTING BOXES

MODEL	For inserting boxes					
DESCRIPTION	For easy labelling of inserting boxes with windows					
COLOR	ellow, red, green, white					
PACK QUANTITY	30 / 160 pieces					
TIP	Compatible Inserting Box DIN A5 Landscape - 8.3" x 5.8" see 02052A5L75 Compatible Inserting Box 1/3 DIN A4 Portrait - 8.3" x 3.9" see 02052A1/375 Compatible Inserting Box DIN A4 Portrait - 8.3" x 11.7" see 02052A4P75 Compatible Window for Inserting Boxes see 02052E03A1-301					







Version	Color	L x B [mm]	Pack Quantity [Pieces]	Weight [g]	Part #
For 1/3 DIN A4 Portrait - 8.3" x 3.9",	Yellow	33 x 75	160	5.0	02052E0116015
small	Red	33 x 75	160	5.0	02052E0116031
	Green	33 x 75	160	5.0	02052E0116063
	White	33 x 75	160	5.0	02052E0116093
For 1/3 DIN A4 Portrait - 8.3" x 3.9",	Yellow	75 x 168	30	10.0	02052E013015
large	Red	75 x 168	30	10.0	02052E013031
	Green	75 x 168	30	10.0	02052E013063
	White	75 x 168	30	10.0	02052E013093



DOLLIES

Optimized material transport: Reduced space requirements thanks to targeted provisioning with FATH Dollies

- Empty dollies can be stacked to save space
- High load carrying capacity up to 1000 kg
- Versions with and without lateral guide
- Towing bar systems suitable for tugger trains
- Blickle brand wheels for all applications
- Suitable for adapter pallets
- Compatible and stackable with existing dollies

HIGHLIGHTS

Organize material flow efficiently and save space - without using forklifts: The dollies are designed for all SLC/Euro 400 x 600 mm containers and provide maximum flexibility in intralogistics for small and medium-sized batch sizes. In addition, there is a version available for the Euro pallet dimension 800 x 1200 mm. Empty, the dollies are stackable and can be stored in the smallest

of spaces. Even when loaded, they only require a small area.

The dollies are also suitable for safe transport on adapter pallets. This allows storage on a rack and external transport by truck and rail.

The welded frame made of galvanized steel can carry up to 1000 kg (Euro pallet size) and up to 250 kg in the SLC variant. The Euro pallet version can also become a working surface without a forklift. The optional stacking frame raises the level of the stacked pallet to work level. Furthermore, a push bar can be connected and disconnected from the frame in seconds without tools. The push bar can be engaged either on the short transverse side or on the long side which saves space. As an option, the Euro pallet dolly can be equipped with detection pads for automated guided vehicles (AGVs). This means that the system can also be used automatically - Agilox approved.

proved.

FORKLIFT-FREE MATERIAL TRANSPORT

Blickle Germany brand quality wheels

All **FATH** rollers for dollies are equipped with high-quality wheels manufactured by Blickle Germany. The branded wheels manufactured in Germany are well-engineered and proven products and are very durable. Various versions of wheel types are available for all applications and application scenarios. Depending on your requirements, you can, for example, choose particularly quiet running, extremely anti-skid, non-marking or ESD wheels for your dollies. Almost any requirement for dollies in manufacturing, warehousing and logistics can be met - This saves time and makes workflows more efficient.

Another advantage: All **FATH** rollers are securely and stably mounted on the dolly with a single centering screw. This saves time and makes workflows more efficient.

STACKABLE TO SAVE SPACE

Versions for every material handling requirement

FATH Dollies are available for a wide range of applications. With 4 swivel casters for rolling in any direction, or for track-following with 2 swivel casters and 2 fixed casters - and the SLC variant is also available with a drawbar system suitable for tugger trains. In the tugger train version, the coupling is located on the underside of the dolly and doesn't protrude. The towing bar can be folded out if necessary. When it is no longer needed, it automatically folds back into a vertical position by means of a spring mechanism. This means that the dollies with a coupling and towing bar can also be stored safely, save space and be transported on adapter pallets.

Side plates for containers without a deeper drawn base: If flatbottomed crates are used for intralogistics, the version with side supports is optimal for transporting materials. The side plates are welded to the long sides of the dollies; they arrest the containers securely and ensure a firm hold without any slipping or tipping, even when rolling over uneven ground.



Looks good: FATH Dollies and FATH Adapter Pallet

In combination with the **FATH** Adapter Pallet, your **FATH** Dollies become high-bay capable. Since the dollies are securely locked on the adapter pallet by a sophisticated locking mechanism, the loaded adapter pallet can be stowed in the high rack. **FATH** Adapter Pallets also enable cross-plant transport of dollies by truck and rail without repacking or restacking. When reloading from one means of transport to another, the dollies simply remain on the adapter pallet. Fully loaded adapter pallets can be stacked on top of each other. This improves logistical processes and reduces costs. You thereby achieve a quantum leap in efficiency and flexibility in internal and external logistics.



More about the **FATH** Adapter Pallet: adapter-pallet.fath24.com





LESS SPACE UTILIZATION

STACKABLE TO SAVE SPACE

Strong partners: FATH Dollies and FATH Parking Rails

With **FATH** Parking Rails, the **FATH** Dolly becomes a lean solution that provides significantly more structure and efficiency to material provision. **FATH** Parking Rails are simply glued on, the industrial high-performance glue guarantees extremely high adhesion. Bright yellow triangles in the end caps signal the exact position, and parking and unparking is easy and smooth. By driving onto the rails, the dollies are parked with pinpoint accuracy and are protected against unintentional rolling away, even on uneven floors - without brakes on the rollers. The material is available in the movement and gripping area of the assembly worker. This allows you to achieve a clear-cut order in the material feed and minimize space requirements.



More about the **FATH** Parking Rails: parking-rail.fath24.com



Perfect interaction: FATH Guiding Rails FIFO and FATH Dollies

FATH Guiding Rails FIFO, in combination with **FATH** Dollies, ensure efficient and space-saving material staging, as well as an optimized internal flow of goods. With the guiding rails, you can set up a FIFO station exactly according to your individual requirements. The FIFO station can be expanded quickly and easily at any time because of its floating, screwless design. One guiding rail per track is sufficient for the safe placement of the dollies. The side on which the dolly is guided can be freely selected. For example, for three tracks, only three guiding rails are required. The extra wide infeed caps allow the dollies to be threaded in effortlessly.



More about the **FATH** Guiding Rails FIFO: guiding-rail.fath24.com





dolly.fath24.com





DOLLY FOR SLC 600 X 400, WITH 4 SWIVEL CASTERS

MODEL	Pre-assembled
DESCRIPTION	For highest flexibility for inner company material supply Fits SLC and euro container Stackable
MATERIAL	Dolly frame: Steel Roller housing: Steel Caster: See table Screws: Steel
SURFACE	Dolly frame: Zinc plated Roller housing: Zinc plated Screws: Zinc plated
COLOR	Caster: See table
PACK QUANTITY	1 piece



Swivel Castor Tread	ESD	Color of Roller	Weight [g]	Part #
Plastic PP		Black	5407.0	0207D1SS4WDS02
	ESD	Black	5407.0	0207D1SS4WDS04
Solid rubber		Gray	5407.0	0207D1SS4WDS03

DOLLY FOR SLC 600 X 400, WITH 2 SWIVEL AND 2 FIXED CASTERS

MODEL	Pre-assembled
DESCRIPTION	For highest flexibility for inner company material supply Fits SLC and euro container Stackable
MATERIAL	Dolly frame: Steel Roller housing: Steel Caster: See table Screws: Steel
SURFACE	Dolly frame: Zinc plated Roller housing: Zinc plated Screws: Zinc plated
COLOR	Caster: See table
PACK QUANTITY	1 ріесе
TIP	Drawbar for dolly on request



Swivel Castor Tread	ESD	Color of Roller	Fixed Castor Tread	Weight [g]	Part #
Plastic PP		Black	Plastic PP	5407.0	0207D1F2S2WDS02
	ESD	Black	Plastic PP	5407.0	0207D1F2S2WD004
Solid rubber		Gray	Solid rubber	5407.0	0207D1F2S2WDS03
Plastic PP		Black, gray	Solid rubber	5407.0	0207D1SF2S2WDS03

FATH

ADAPTER PALLET FOR DOLLIES

Smart logistics:

The FATH Adapter Pallet makes the high-bay racking of dollies possible

• High-bay racking dollies can be stored on any level

- Automatic locking during lifting with fork arms
- Safety device: Unlocking by pressing the foot pedal
- Seamless cross-plant transport via truck and track
- Brand independent: Can be used with all 400 x 600 mm dollies
- Roller track capable

Mit der **FATH** Adapterpalette lassen sich With the **FATH** Adapter Pallet, dollies can be transported and stored particularly efficiently. The dollies can remain on the adapter pallet throughout the entire process chain. External transport by truck is possible without problems, as the dollies are locked automatically and fully loaded adapter pallets can be stacked on top o f each other.

This enables seamless transport across the entire internal and ex-ROLLING LOGISTICS 4.0 ternal logistics chain - without repacking or restacking the SLC within the individual production steps. This allows material staging and logistical processes to be optimized and costs to be reduced.

If raw products or semi-finished products are delivered on adapter pallets, restacking at goods receipt is no longer necessary. The logistics chain for external finishing processes is significantly improving through the use of adapter pallets since the material doesn't need to be repacked for inter-plant transport.

The **FATH** Adapter Pallet can be used with almost all standard dollies. In the 600 x 400 mm dimension, four fit on one pallet, two, in the 1200 x 800 mm dimension, one in the 800 x 600 mm dimension. The dollies can be loaded or stacked with other dollies as empties - this ensures highly efficient space utilization in logistics

Unique:

HIGHLIGHTS

AGV capable thanks to automatic locking

The **FATH** Adapter Pallet is the first pallet that can be transported with an AGV (driverless transport system). It has a sophisticated and very robust locking mechanism. A spring automatically closes the locking flap when the adapter pallet is lifted one centimeter by a forklift, a pallet truck or AGV. This also makes it possible to position rolling goods on inclined loading ramps or uneven production surfaces. Special attention was paid to occupational safety. To prevent the lock from being opened accidentally, it is unlocked by deliberately releasing the lock manually with the distinctive red foot switch.

Another advantage: The **FATH** Adapter Pallet is roller track compatible. It is recognized as a pallet by all common transport systems.

INTER-PLANT TRANSPORT

Storage on smallest area

FATH Adapter Pallets are designed so that they can be easily stacked on top of each other when empty. In production and logistics, a small area of 1200 x 800 mm is already sufficient to store several adapter pallets and make them available for immediate use. Even adapter pallets that are fully loaded can be stacked without any problems. This means that a lot of material can be stored without having to restrict the production area on the shop floor.

You can also optimize the use of space in the warehouse. Since dollies are automatically locked in place on the **FATH** adapter pallet by a sophisticated locking mechanism, loaded adapter pallets can be stored safely in the high rack. Material flow and material supply can thus be organized efficiently and in a space-saving manner, even in the case of storage.



Ideal addition: FATH Dollies and FATH Adapter Pallet

You can use the **FATH** Adapter Pallet immediately with your existing dollies. If you don't already have your own dollies, **FATH** Dollies are the ideal complement. The dollies are designed for all SLC/Euro 600 x 400 mm containers and offer maximum flexibility for small and medium lot sizes. As empties, they can be safely stacked and stored in a minimal amount space. The zinc plated steel frame can support up to 250 kg.

The casters of the **FATH** Dollies are equipped with high-quality and extremely durable wheels from the manufacturer Blickle Germany. Wheel types for all application areas and usage scenarios are available, for example, particularly quiet-running, extremely non-slip, non-marking or ESD wheels.



More about the **FATH** Dollies: dolly.fath24.com





adapter-pallet.fath24.com



PARTS & SOLUTIONS





ADAPTER PALLET FOR DOLLIES

MODEL	AGV compatible
DESCRIPTION	For efficient transport of dollies 600 x 400 (4 pieces on one level), 800 x 600 (2 pieces on one level), or 1200 x 800 (1 piece on one level); Dollies can be loaded or stacked with other dollies as empties; The adapter pallet is roller conveyor, forklift and AGV compatible (AGV = automated guided vehicles) and locks the dollies automatically by lifting them from the forklift or AGV
MATERIAL	Steel
SURFACE	Zinc plated
PACK QUANTITY	1 piece



@2022	fath24.com
SZUZZ	Iduiz4.Com

FATH

EXTRUSION PROFILE PLATE I8

FATH Extrusion Profile Plate 18: Innovative base for highly efficient work

- Slot plate size up to 5000 mm wide and 3340 mm long
- Can be used as a platform, pallet and large-format clamping plate
- Very durable, distortion-free and dimensionally stable
- Aluminum natural or anodized
- Sturdy aluminum cover caps available as accessories

HIGHLIGHTS

A new product from the **FATH** LAB – unique on the market in all its dimensions. The **FATH** Extrusion Profile Plate I8 is a solution that can greatly simplify work processes in the industrial work environment. Made from lightweight, resilient aluminum profiles, it offers continuous slots on the top, bottom and sides and thereby opens up countless practical applica-tion possibilities for produc-

tion & assembly, warehousing & logistics and the LEAN environment.

Individual constructions: The many slots on the entire surface of the **FATH** Extrusion Profile Plate I8 result in highly flexible screw-on options. The complete system module for slot I8 is compatible, so you can easily build your construction based on the extrusion profile plate. Whether as a clamping surface, for transport, as a storage option for special products, as a basis for a protective housing or as a slot wall – there are virtually no limits on ways to use it. Such flexibility is unattainable with wooden or plastic pallets.

Also thanks to the accessories, countless applications of the Extrusion Profile Plate I8 can be realized - from matching pallet feet to high-quality casters in a wide variety of designs for easy and safe movement, even with heavy loads.

WIDTH UP TO 5 METERS

Unique size: extrusion profile plate up to 5 meters wide

An outstanding feature: Thanks to a special manufacturing process, the **FATH** Extrusion slot pallet I8 can attain a width of 5000 mm! You can select any width you require in a grid of 200 mm. The standard extrusion profile plate measures 1200 mm x 800 mm with a height of 80 mm. The maximum constructible length is 3340 mm.

A strong base: **FATH** Extrusion Profile Plate I8 in EU pallet size can bear a weight of up to two tons. It is thus in no way inferior to a wooden Europlate, but offers many additional advantages that make the work processes surrounding the material flow significantly more efficient.

RESISTANT AND

UNIVERSALLY APPLICABLE

Use as a slot pallet, slot platform or large-format slot clamping plate

The following examples show only a fraction of the possibilities – let yourself be inspired.

As a pallet for warehouse & logistics

Choose the size of the **FATH** Extrusion Profile Plate I8 exactly according to your requirements, and it can become your customized pallet. With a lifting roller or swivel caster, you can turn it into a mobile platform for intralogistics. Made in standard Euro pallet size, the lightweight pallet easily fits into the pallet rack.

The aluminum construction leaves no chips and is suitable for clean rooms. Even pre-produced core components for large machines can be stored cleanly and safely during the construction phase. **FATH** Extrusion Profile Plate 18 can be transformed into a customized work and assembly table. The working height can be individually selected – for greater productivity while at the same time facilitating hand movements. This is also an advantage in terms of ergonomics! By screwing on rollers underneath the platform, you can easily make this workstation mobile. This means that the device can also support the production of very large products, as large components can be easily moved into the correct position and processed further with less effort.

Natural or anodized aluminum

In the standard version, the **FATH** Extrusion Profile Plate 18 is left untreated. This ensures a high level of surface robustness even in harsh environments and offers an excellent price-performance ratio. The extrusion profile plate is also available anodized on request. In this version, a width of up to 1200 mm with a length of 3340 mm is possible.

For transport

In mechanical engineering, the **FATH** Extrusion Frofile Plate 18 can bring significantly more efficiency to the manufacturing process. Large workpieces can remain on the extrusion profile plate and be transported in the assembly hall for further processing steps. So you can implement uninterrupted flow production. Even heavy work machines can be easily moved to where they are needed – securely clamped using the slots on the extrusion profile plate. A wide variety of rollers are available for use as transport trolleys.

As an integrative base plate for machines

The **FATH** Extrusion Profile Plate I8 can be used as an assembly platform in mechanical engineering and as the base element for the machine. The machine can be easily and stably fixed to the many T-slots so that the extrusion profile plate becomes an integral part of the final product.

As workpiece carrier or work table

As a mounting platform or clamping plate for the secure mounting of workpieces, tools, machines or robot arms on the many slots, the

Another benefit: Unlike conventional wooden pallets, the **FATH** Extrusion Profile Plate I8 is also suitable for sensitive areas and clean rooms.





78

RESISTANT AND

UNIVERSALLY APPLICABLE

Accessories: Cover cap and pallet base

Special cover caps were developed for the **FATH** Extrusion Profile Plate I8 in the **FATH** LAB. They are screwed on at the side and securely close off the outer edges. The cover caps are made of aluminum for high durability and maximum stability. Thanks to the recesses, the slot ends remain free and T-slot nuts and other components can be easily inserted on the front sides.

Special pallet feet, matching skid profiles and cover caps are available for use as a slot pallet.



Swivel and fixed casters, electric and hydraulic lift casters and lifting foot: **FATH** offers a full range of components with which you can move virtually any structure based on the **FATH** Extrusion Profile Plate I8. Choose the right caster for your application. The **FATH** Lift Caster is suitable for a smaller load. The new **FATH** Fixed Caster with a 200 mm diameter makes even heavy loads mobile.



More about the **FATH** Swivel and Fixed Casters with Lifting Foot: lifting-foot.fath24.com



More about the **FATH** Swivel and Fixed Casters: swivel-caster.fath24.com

79





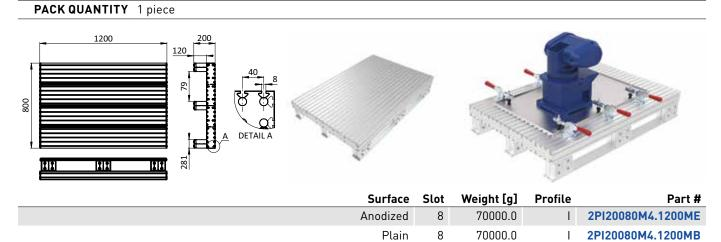


profile-plate.fath24.com

PARTS & SOLUTIONS

EXTRUSION PROFILE PALLET I8

MODEL	Pre-assembled
DESCRIPTION	Durable and universally to use, euro pallet size 1200 x 800mm Suitable for sensitive environments and clean rooms
MATERIAL	Aluminum plate: Aluminum Pallet foot half: Aluminum Skid Profile: Aluminum Cover cap for skid profile: Aluminum Cover cap for aluminum plate: Die-cast Aluminum Screws: Steel Hexagon nut: Steel
SURFACE	Aluminum plate: See table Screws: Zinc plated Hexagon nuts: Zinc plated
COLOR	Aluminum plate: Alu color Pallet foot half: Alu color Skid profile: Alu color Cover cap for skid profile: Alu color Cover cap for Aluminum plate: Alu color
B 4	



FATH

GUIDING RAILS FIFO

Build a FIFO Station based on need while saving space with FATH Guiding Rails FIFO

- Modular system scalable at any time
- Extra wide, break-proof insertion caps
- Upward-facing profile slots for cost-effective enclosure
- Floating installation without screwed joints
- Space-saving thanks to onesided rail guide
- Easy and fast threading of dollies

HIGHLIGHTS

Due to the modularity, the FIFO station can be flexibly adapted in length and width. - you can set it up exactly according to individual requirements and expand it at any time. The Guiding Rails FIFO are bolted together with connecting plates directly at the infeed caps. This connecting element ensures stability and specifies the track width. The number of tracks can be selected as required.

For the desired track length, the individual Guiding Rails FIFO are joined together with a longitudinal connector. Available are the standard lengths 1200, 1800 and 2400 mm and on request in the length you require.

The **FATH** Guiding Rails FIFO are laid in a floating manner. The FIFO track does not have to be screwed to the floor to rest securely, which protects the hall floor. The rails are held by the dead weight of the dollies. For special requirements, bolting to the floor is optionally possible, the holes are integrated in the insertion caps.

One guide rail per track is sufficient for the safe placement of the dollies. The side on which the Dolly is guided can be freely selected. For three tracks, for example, only three Guiding Rails are required. This reduces costs, saves space and offers additional flexibility.

EFFICIENT MATERIAL SUPPLY

Innovative:

extra wide insertion caps for easy threading of Dollies

FATH has redesigned the infeed caps for even more efficiency in handling the Dollies. The extra wide designed opening acts like a funnel and makes loading the FIFO station much easier. Even if the rollers are not visible at all under the boxes, they can be threaded effortlessly into the rail. Employees can perform this step intuitively - the workflows are fluid and easy on the back.

The insertion caps are mounted at the front and rear end of each track. This allows the FIFO principle (First-In-First-Out) to be implemented perfectly - for an optimized internal flow of goods.

Another strong plus: The **FATH** infeed caps for the FIFO station are manufactured using the aluminum die-casting process and, unlike conventional plastic caps, are break-resistant.

WORK MORE EFFICIENTLY IN PRODUCTION EASY THREADING

The FATH Guiding Rails FIFO are available in two designs:

One design is unique on the market: rectangular joints allow a costeffective enclosure, for example for marking tracks. Due to the 8 profile slot incorporated in the Guiding Rails FIFO, superstructures with all common 40 x 40mm profiles can be easily mounted. A post for the signage is simply placed from above at a 90° angle and securely anchored in the slot. Integration on protective enclosures is also possible without complications.

The other version (the standard product) has a more compact design and thus a slimmer structure. The Guiding Rails have an outer contour that is beveled at 45° and have a 10 mm slot on the angled side of the rail for superstructures with 30 x 30 mm profiles. With this 45° adaptation, a post is placed with a 45° angled connector. Superstructures or enclosures can be implemented in any shape. This design is compatible with rails already available on the market, but comes up trumps with a special quality feature: The diecast aluminum insertion caps are significantly more stable than the plastic caps commonly available on the market.





Perfect interaction: FATH Guiding Rails FIFO and FATH Dollies

In combination with the **FATH** Dollies, material supply becomes even more efficient. The Dollies are designed to fit all KLT/Euro containers 600 x 400 mm and offer a high load capacity of up to 250 kg. As empties, they can be stacked to save space and stored in the smallest of spaces. Versions are available with and without side guides and with drawbar systems suitable for tugger trains. All **FATH** castors for Dollies are equipped with high-quality wheels from the manufacturer Blickle Germany.





More about the **FATH** Dollies: dolly.fath24.com





82

LEAN 4.0 | Material Flow

FATH

FIFO MONORAIL RAIL 40

MODEL	Aluminum, anodized
DESCRIPTION	For guiding floor dollys on one side in FIFO stations, with a wheel width of up to 40 mm 2 slots at the top, set at 45°; closed back side for optional full-surface adhesion to the floor To extend two guiding rails, connect them face to face with connecting strip in the slots; posts can be mounted in the slot from above
MATERIAL	Aluminum
SURFACE	Anodized
PACK QUANTITY	1 set (= 4 pieces)
TIP	Compatible connecting strip see 096060S20 Compatible infeed cap for FIFO monorail rail (set) see 2082CCS02 Compatible monorail angle connector for post see 093WS30145S01 Compatible mounting set for posts support struts see 93WS30145S02 Compatible cover profiles see 092080



MONORAIL ANGLE CONNECTOR FOR POSTS (SET)

MODEL	
	For FIFO monorail rail 40
DESCRIPTION	To mount posts in the upper slot of FIFO monorail rail 40
MATERIAL	Aluminum
SET	2x angle connector 45° 30 x 30, 2x screw DIN EN ISO 4762 (DIN 912) - M8 x 12, 2x T-slot nuts - M8, 2x self-tapping screw - S8 x 25
PACK QUANTITY	1 set
TIP	Compatible FIFO Monorail Rail see 02082P0.1200
-	
	Slot Weight [g] Part #
	8 150.0 093WS30145S01

MONORAIL ANGLE CONNECTOR FOR POST SUPPORT STRUTS (SET)

MODEL	For FIFO monorail rail 40
DESCRIPTION	For mounting diagonal struts to support posts in the upper slot of FIFO monorail rails 40
MATERIAL	Aluminum
SET	4x angle connector 45° 30 x 30, 2x screws DIN EN ISO 4762 (DIN 912) - M8 x 12, 2x T-slot nut- M8, 2x self-tapping screw - S8 x 25, 2x screw DIN EN ISO 4762 (DIN 912) - M8 x 14, 2x hexagon nut DIN EN ISO4035 (DIN 439) - M8
PACK QUANTITY	1 set
TIP	Compatible FIFO Monorail Rail see 02082P0.1200



Slot	Dimensions	Weight [g]	Part #
8	30 x 30 x 45°	365.0	093WS30145S02



BEYOND INTRALOGISTICS

Clear Workflows. A very simple App.

ambos.io offers a customized tool for the creation, management and execution of work processes.



Cloud-based WebApp athttps://app.ambos.io/

- Compatible with known browsers and devices
- Accessible from any place at any time
- Easy user management



Standardized work instruction management

- Create instructions easily via drag & drog
- Digital interface for step-by-step executions of e.g. assembly instructions
- Easy integration of media files such as videos and images



Document functions easily integrated

- Standardized document format incl. automatically generated table of contents
- Automatically generated change history
- Automatical creation of a bill of materials for individual steps perfect for an easy workpreparation

		89801000	-	•	
-	_	and a	in	-	-
		-	100000	-	instance .
	where a literature	mouth the	-		
	warrises.			-	
	-	4-8-1-140	10.0.0	(*******	
		second data	1000.000	-	
	and the second of	Indian area		-	
		-	843.50	-	

Data acquisition along the work processes

- Capture of traceability data for further optimization
- Integration of important elements such as serialnumbers, batch numbers etc.
- Export of captured data as part of an assembly PDF possible



Analyses for the realization of the fullpotential

- Capture of selected attributes such as temporal progressions (cumulative or for the day), used workstations, cancelled assemblies etc.
- Export of raw data via standard API for own further processing

HARDWARE FOR FURTHER SUPPORT





ambos.io Assembly Station

ambos.io Assembly Station and ambos.io WebApp: A perfect duo!

The modular and flexible ambos.io systemsoffer benefits for the entire company. Guide your workers step by step through your assembly processes.

Automated worker and picking guidance ensure higher quality. Real-time stocktaking enables you to achieve security of supply.

ambos.io GmbH Wetterkreuz 15 91058 Erlangen + 49 9131 9279180 info@ambos.io www.ambos.io Let us digitize one of your instructions as an example!



PART NUMBER INDEX

FATH

02

02	
0207APS12X8S01	76
0207D1F2S2WD004	73
0207D1F2S2WDS02	73
0207D1F2S2WDS03	73
0207D1SF2S2WDS03	73
0207D1SS4WDS02	72
0207D1SS4WDS03	72
0207D1SS4WDS04	72
02052E013015	68
02052E013031	68
02052E013063	68
02052E013093	68
02052E0116015	68
02052E0116031	68
02052E0116063	68
02052E0116093	68
02082P0.1200	83
02082P0.1800	83
02082P0.2400	83
06	
061TF91S01	44
09	
091402S01	65
092012S01	64
092017S05	64
092018S05	64
092019S01	64
093B1201N06A	48
093B1201N06AS01	49
093B1601N08A	50
093B1601N08AS01	51
093V2040A	58
093V3060A	58
093V3090A	59
093V4080A	58
093V4590A	58
093V40120A	59
093V40160A	60
093WS30145S01	84
093WS30145S02	85
093WU201A	61
093WU302A	62
093WU401A	63
095004S02	53
095020DS01	55
095020LS02	54
095020RS02	54
095022F00S03	52
095022F05S03	52
095022F06S03	52

095KS3030F00S01

095KS3030F08S03	56
095KS3030F08S04	56
095KS3040F00S01	56
095KS3040F08S01	56
095KS3040F0810S02	56
095KS3040F0810S03	56
)95KS3045F00S02	56
)95KS3045F0810S03	56
095KS3045F0810S04	56
)95KS3060F00S01	56
095KS3060F0810S02	56
)95KS3060F0810S03	56
)95KS4040F00S01	57
)95KS4040F08S01	57
95KS4040F10S01	57
)95KS4040F10S02	57
)95KS4040F0810S01	57
095KS4045F00S01	57
)95KS4045F10S01	57
095KS4045F0810S01	57
95KS4060F00S01	57
95KS4060F10S01	57
95KS4060F0810S01	57
198A1060ZA	47
)98AI080ZA	47
PI20080M4.1200ME	80
6	
5T40Q5040ESDS01	40
STD283Q5040ESDS01	41
TH2D283A3040ESDS01	21
TH2D283A4060ESDS01	25
TH2D283A5020ESDS01	15
5TH2D283A8020ESDS01	23
5TH2D283A9030ESDS01	19
5TH2D283A903091S01	17
TH2D283D80ESDS01	27
TH2D283G5050ESDS01	33
TH2D283R3091S01	29
TH2D283R4091S01	31
TH240NA3040ESDS01	20
TH240NA3040S01	20
TH240NA4060ESDS01	24
	~ /
5TH240NA4060S01	24
5TH240NA4060S01 5TH240NA5020ESDS01	
	14
TH240NA5020ESDS01 TH240NA5020S01	24 14 14 22
TH240NA5020ESDS01	14 14

6TH240ND80S01	26
6TH240NG5050ESDS01	32
6TH240NG5050S01	32
6TH240NR3091S01	28
6TH240NR4091S01	30
6TH24074NA3040S01	20
6TH24074NA4060S01	24
6TH24074NA5020S01	14
6TH24074NA8020S01	22
6TH24074NA9030S01	18
6TH24074NA903091S01	16
6TH24074ND80S01	26
6TH24074NG5050S01	32
6TH24074NR3091S01	28
6TH24074NR4091S01	30
6TM8D283D100S01	35
6TM8D283F91ESDS01	43
6TM8D283V12591ESDS01	37
6TM8D283X2030S01	39
6TM840ND100S01	34
6TM840NF74S01	42
6TM840NF91ESDS01	42
6TM840NF91S01	42
6TM840NV12591ESDS01	36
6TM840NV12591S01	36
6TM840NX2030S01	38
6TM84074ND100S01	34

18

16

26

6TH240NA9030S01 6TH240NA903091S01

6TH240ND80ESDS01

56

ALPHABETICAL INDEX

A

Α	
Adapter Pallet for Dollies	76
_	
Bag Cutter FX for Profiles 40 / 45, Slot 8 / 10	42
Bag Cutter FX for Tubes D28 / D30	43
Bottle Holder FX for Profiles 40 / 45, Slot 8 / 10	34
Bottle Holder FX for Tubes D28 / D30	35
Broom Holder FLEX FX 20-30 for Profiles 40 / 45, Slot 8 / 10	38
Broom Holder FLEX FX 20-30 for Tubes D28 / D30	39
C	
	22
Cloth Clip FX for Profiles 40 / 45, Slot 8 / 10	32
Cloth Clip FX for Tubes D28 / D30	33
Connection Plate ST Rectangular 2 Hole, 1 Slot Version	58
Connection Plate ST Rectangular 3 Hole, 1 Slot Version	59
Connection Plate ST Rectangular 4 Hole, 1 Slot Version	60
Cover Cap for 20 mm Modular Dimension	65
D	
Dolly for SLC 600 x 400, with 2 Swivel and 2 Fixed Casters	73
Dolly for SLC 600 x 400, with 4 Swivel Casters	73
	12
E	
Extrusion Profile Pallet 18	80
F	
FIFO Monorail Rail 40	83
Floor Bracket ZN 120	48
Floor Bracket ZN 120, Adjustable (Set)	49
Floor Bracket ZN 160	50
Floor Bracket ZN 160, Adjustable (Set)	51
Н	
Handle	64
Heavy-duty Plastic Hinge 30, Gray	56
Heavy-duty Plastic Hinge 40, Gray	57
L	
-	(8
Label for Windows Inserting Boxes	68 53
Light Plastic Hinge 35 - 40, Gray	53
Μ	
Monorail Angle Connector for Posts (Set)	84
Monorail Angle Connector for Post Support Struts (Set)	85
Ρ	
Plastic Hinge 20 MINI, Gray	52
Plastic Hinge 32 x 60, Gray	54
Plastic Hinge 32 x 100, Double, Gray	55
· · · · · ·	
S	
Steel Connection Angle 20	61
Steel Connection Angle 30	62
Steel Connection Angle 40	63

ALPHABETICAL INDEX

FATH

т

Tool Double Hook FX R35 - 67, Rubberized for Profiles 40 / 45, Slot 8 / 10	28
Tool Double Hook FX R35 - 67, Rubberized for Tubes D28 / D30	29
Tool Holder FX D80 for Profiles 40 / 45, Slot 8 / 10	26
Tool Holder FX D80 for Tubes D28 / D30	27
Tool Hook FX 7/38 - 24 for Profiles 40 / 45, Slot 8 / 10	20
Tool Hook FX 7/38 - 24 for Tubes D28 / D30	21
Tool Hook FX 17/57 - 24 for Profiles 40 / 45, Slot 8 / 10	24
Tool Hook FX 17/57 - 24 for Tubes D28 / D30	25
Tool Hook FX 24/16 - 12 for Profiles 40 / 45, Slot 8 / 10	14
Tool Hook FX 24/16 - 12 for Tubes D28 / D30	15
Tool Hook FX 59/19 - 24 for Profiles 40 / 45, Slot 8 / 10	22
Tool Hook FX 59/19 - 24 for Tubes D28 / D30	23
Tool Hook FX 66/27 - 13 for Profiles 40 / 45, Slot 8 / 10	18
Tool Hook FX 66/27 - 13 for Tubes D28 / D30	19
Tool Hook FX 66/27-13, Rubberized for Profiles 40 / 45, Slot 8 / 10	16
Tool Hook FX 66/27-13, Rubberized for Tubes D28 / D30	17
Tool Hook FX R35 - 27, Rubberized for Profiles 40 / 45, Slot 8 / 10	30
Tool Hook FX R35 - 27, Rubberized for Tubes D28 / D30	31
Tool Quiver FX D50 for Profiles 40 / 45, Slot 8 / 10	40
Tool Quiver FX D50 for Tubes D28 / D30	41
Tool Tray PARABOL FX for Profiles 40 / 45, Slot 8 / 10	36
Tool Tray PARABOL FX for Tubes D28 / D30	37
Trapezoidal Blade for Bag Cutter FX	44
Trapezoid Base for Pivot Feet, Gray	47

FATH GmbH | INNOVATIONS@FATH 22|02

FATH GmbH | Gewerbepark Hügelmühle 31, 91174 Spalt, Germany P: +49 9175 7909-200 | F: +49 9175 7909-29 | info.de@fath24.com | fath24.com

Managing Directors: Mirko Jan **FATH**, Wido **FATH**, Till Zupancic Trade Register: Amtsgericht Nürnberg, Department B, No. 10906 Place of Execution: 91174 Spalt, Germany Tax No.: 241/115/40086, VAT No.: DE 133 541 653

© FATH GmbH

Reprinting or other duplication, including excerpts, is possible only with the express permission of **FATH** GmbH. We reserve the right to make technical modifications at any time. All indications are without guarantee. Drawings and models are the intellectual property of **FATH** GmbH. Our current Terms and Conditions of Sale, Delivery and Payment apply.

Illustrations: Andreas Teindl, Dipl. Designer, Illustrator IO

FATH GmbH Gewerbepark Hügelmühle 31 91174 Spalt

Germany

P:+49 9175 7909-200 F: +49 9175 7909-29 info.de@fath24.com

FATH Kft.

Gyár u. 2. 2040 Budaörs Hungary

P: +36 23 880-977 F: +36 23 880-978 info.hu@fath24.com

FATH do Brasil Componentes Industriais Ltda Rodovia Raposo Tavares, S/N, Km 22,14 Bloco E - 509 Granja Viana. Cotia - SP 06709 - 900 Brazil

P: +55 11 2898-9753 info.br@fath24.com

ambos.io GmbH Wetterkreuz 15 91058 Erlangen Germany

P:+49 9131 9279180 nfo@ambos.io

FATH Inc. 6533 Hazeltine Nationa Drive, Suite 3 Orlando, FL 32822 USA

P: +1 407 601-5900 F: +1 407 601-5905 info.us<u>@fath24.com</u>

FATH Ltd. 6 Pegasus Court, North Lane Aldershot Hampshire GU12 4QP Great Britain

<mark>2: +44</mark> 1252 346610 nfo.gb@fath24.com

FATH BV Rudolf Dieselweg 14 5928 RA Venlo The Netherlands

P: +31773333555 F: +31773333550

Flowsort BV De Hooge Akker 18 5661 NG Geldrop The Netherlands

P: +31 850761339 info.@flow-sort.com FATH Machine Components Co., Ltd Shengang Road No. 2001, Building 2 201612 Songjiang / Shanghai PR China

P: +86 21 5774 4520 info.cn@fath24.com

FATH Inc. S.A. de C.V.

Av. Central 230, Int. 140 Los Lermas 67188 Guadalupe, N.L. Mexico

P: +52 81 3424-1428 info.mx@fath24.com

FATH Schweiz AG

Driesbüelstraße 11 8808 Pfäffikon Switzerland

P: +41 79 577 61 97 info.ch@fath24.com

Order No. 000318

