

PRODUCT OVERVIEW

SHOPFLOOR & INTRALOGISTICS

The various FATH solutions for Shopfloor & Intralogistics have one thing in common: They bring more productivity to your industrial workflows – fast and flexible, easy to implement and use.

FATH products for lean production optimize the entire shopfloor management. You can achieve sensible automation of intralogistics with the modular sorting system with the flowsort brand. The innovative components and subsystems also offer maximum flexibility for construction of roller conveyors and belt conveyors.

How do you achieve greater efficiency in shopfloor & intralogistics?

It is often a question of the sensible combination of different products and partial solutions, which work together in such a way that they perfectly meet your complex requirements. Or the application of new ideas to solve a specific challenge in a surprisingly simple way using standard products. That's why we have experienced experts.

With expert knowledge on more added value on the shopfloor Individual advice on material supply, material flow and visualization from lean expert Michael Honisch.

"We support you with specially developed LEAN products that specifically meet the everyday requirements of our customers. Work processes on the store floor and in intralogistics can be made even safer and more efficient with simple measures. How do we do this? I will advise you personally – also at your premises after viewing the real-life scenarios, and, depending on the application, in cooperation with FATH partners such as AGILOX."

Feel free to contact me: michael.honisch@fath24.com



FATH ADAPTER PALETT

Optimizing logistical processes – reducing costs

Seamless transport in logistics – without repackaging or restacking! Transport and store dollies particularly efficiently with the FATH adapter pallet. The SLCs are automatically locked in place and can remain on the adapter pallet throughout the entire process chain, even when transported by truck and rail. The FATH adapter pallet can be used with all 400×600 mm dollies and is roller conveyor compatible – it is the first pallet that can be transported together with standard pallets with an AGILOX AGV. In combination with the AGILOX ONE – a fully autonomous conveyor vehicle – you optimize your logistical processes in every aspect.





AGILOX ONE:

- Omnidirectional driving concept
- Start-up in just a few hours
- 3 min charging = 1 h operation
- Secure material flow



FATH ADAPTER PALETT:

- dollymark-independent
- high rack capable
- roller conveyor capable
- AGV-capable





More information:



FLOOR MARKINGS

The color code guiding system

The self-adhesive FATH Floor Markings are well-suited to virtually any industrial floor and can be driven on immediately. FATH Floor Marking Tapes are form-stable. The FATH pre-cut floor windows are available in a wide range of DIN formats FATH floor shapes in L/T/I and foot format and the FATH floor signs with pictograms according to ASR standard, you can implement visualization quickly and securely as required.

The FATH experts for lean production will advise you personally on your individual color coding system.

MONOCHROME FLOOR MARKINGS

Yellow

Paths for use by vehicles and pedestrians

Red

Scrap, blocked stock or defective material

Blue

Materials for further processing

Green

Finished products and goods

TWO-COLOR FLOOR MARKINGS

White / Red

Fire-extinguishing system and fire-fighting equipment, highly flammable materials and surfaces, non-smoking area

Black / Yellow

Hazard area, height restrictions, width restrictions, radioactive materials. obstacles



ETRIKE PLATFORM SCOOTER

Efficient transportation of people and materials in plant logistics and production

With the eTRIKE Platform Scooter, you can effortlessly cover long distances indoors and outdoors.

The electric transport and company scooter offers an approved total weight of up to 350 kg thanks to its stable substructure. This corresponds to a payload of approx. 255 kg for the PLS 135 model and approx. 220 kg for the PLS 175.

ETRIKE PLS 135 AND 175

- Range approx. 40 km, programmable Vmax from 8 to 15 km/h
- Particularly maneuverable and compact: Fits through any door with a width of 800 mm
- Flexible use thanks to configurable transport surface
- No driving license requirement
- Available with road approval for Germany

More information:

etrike.fath24.com





EXAMPLE APPLICATIONS FOR INDIVIDUAL STRUCTURE

Find further applications of our customers:







For factory craftsmen at the production site



Mobile workstation in logistics

FATH PARKING RAILS & FATH GUIDING RAILS

What is the difference?

FATH PARKING RAILS

FATH Parking Rails are used to lock dollies and trolleys on the shopfloor, without brakes. The rollers of the load carriers are inserted into the recess on one side of the Parking Rail, so that they can be precisely parked, they remain in position. This ensures a safe and orderly material supply. The FATH Parking Rails are simply glued onto the industrial floor.




More information:

parking-rail.fath24.com

FATH GUIDING RAILS

The FATH Guiding Rails are all about movement – they are used for guided and dynamic FIFO material supply with floor rollers and weighing scales. The load carriers are threaded into the FATH Guiding Rails on one side. FATH Guiding Rails are installed floating.



More information:



FIFO STATION

Designing to meet requirements and save space

FATH Guiding Rails FIFO work together with FATH dollies to ensure space-saving material supply and an efficient material flow according to the First In-First Out principle.

FATH GUIDING RAILS

The modular system you can set up your FIFO station with length, width and number of lanes according to your needs and expand it at any time. Using the top profile grooves, 90° angle enclosures can be constructed cost-effectively. The individual Guiding Rail FIFO are screwed together and installed floating. Unbreakable, extra-wide insertion caps enable intuitive threading of the dollies. The single-sided rail guideway saves space, offers additional flexibility, and saves costs.

More information:

guiding-rail.fath24.com



FATH DOLLY

FATH dollies are available in versions for every application: with and without lateral guide, with a drawbar system suitable for towing, and with a load capacity of up to 1000 kg in the version for Euro pallets – and always equipped with Blickle brand wheels. FATH dollies are compatible with standard stock rollers and are also suitable for adapter pallets.

More information:

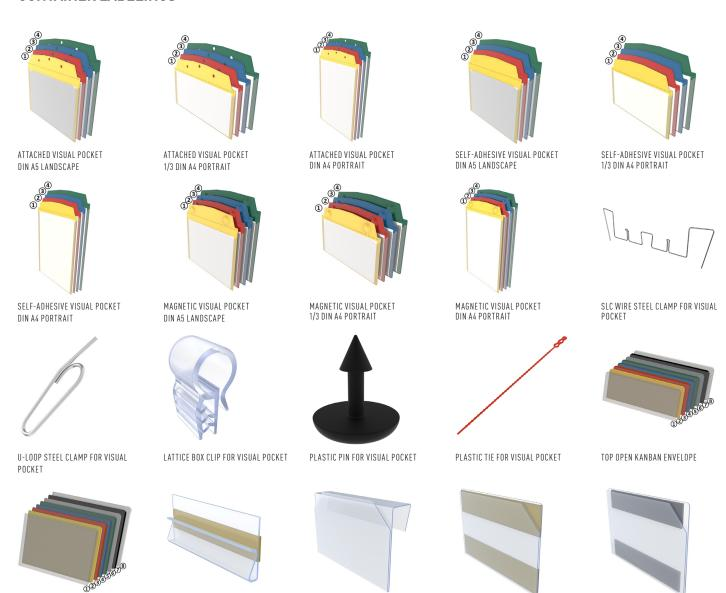




CONTAINER LABELINGS

SIDE OPEN KANBAN ENVELOPE

KANBAN CLIP DOCUMENT HOLDER 70 X 30



OVERHANGING KANBAN LABEL HOLDER

SELF-ADHESIVE KANBAN LABEL HOLDER

MAGNETIC KANBAN LABEL HOLDER

SHELF LABELINGS



SELF-ADHESIVE LABEL HOLDER 20



SELF-ADHESIVE LABEL HOLDER 67



2-SIDES OPEN SELF-ADHESIVE / MAGNETIC LABEL ENVELOPE 37



TOP OPEN SELF-ADHESIVE / MAGNETIC LABEL ENVELOPE 50



SIDE OPEN SELF-ADHESIVE / MAGNETIC LABEL ENVELOPE 60

FLOOR MARKINGS



FLOOR MARKING TAPE



ESD PROTECTED AREA FLOOR MARKING TAPE 50



FLOOR MARKING T-SHAPE EXTRA STRONG 50



FLOOR MARKING L-SHAPE EXTRA STRONG 90



FLOOR MARKING I-SHAPE EXTRA STRONG 50



FLOOR MARKING T-SHAPE



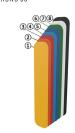
FLOOR MARKING T-SHAPE 90, ROUNDED



FLOOR MARKING L-SHAPE



FLOOR MARKING I-SHAPE



FLOOR MARKING I-SHAPE 90, ROUNDED



FLOOR MARKING FOOT SHAPE 90



FLOOR WINDOW DIN A4



NO FORKLIFT TRAFFIC FLOOR SIGN



SAFETY VEST REQUIRED FLOOR SIGN



WARNING AND NOTICE FLOOR SIGNS

STICKERS







NO ENTRY STICKER



FACE MASK STICKER



FACE PROTECTION STICKER



TRAFFIC ARROW STICKER



SAFE DISTANCE STICKER

SIGN HOLDERS



MESSAGE FRAME DIN A5 (SET)



MESSAGE FRAME DIN A4 (SET)



MESSAGE FRAME DIN (SET)



CLOSING CLIP



HANGING HOOK



SWIVEL LOOP



S-HOOK



TUBE CLAMP



SWIVEL MAGNET HOLDER



ALUMINUM TUBE (SET)



KNOTTED CHAIN



CEILING MAGNET WITH HOOK



SIGN HOLDER AL (SET)



DIRECT CONNECTOR I, SLOT 8



SLOT-ON-SLOT CONNECTOR SOS 18 360°



TT-CONNECTOR PLATE D28



FRICTION JOINT 140L FOR SYSTEM ARM (SET)



FRICTION JOINT 180H FOR SYSTEM ARM (SET)



ADJUSTABLE FRICTION JOINT 140L FOR SYSTEM ARM (SET)

INSERTING SYSTEMS



INSERTING BOX DIN A5 LANDSCAPE



INSERTING BOX 1/3 DIN A4 PORTRAIT



INSERTING BOX DIN A4 PORTRAIT



WINDOW FOR INSERTING BOXES



KANBAN WALL BRACKET FOR INSERTING BOXES



WALL FILE POCKET



MAGNET FOR INSERTING SYSTEMS (SET)



LABEL FOR WINDOWS INSERTING BOXES

VISUAL BOARDS



MOBILE ENAMEL CUBE



ORGANIZER UTENSILO, MAGNETIC (SET)



BOARD MARKER WITH FELT ERASER (SET) CLEANING SPRAY FOR BOARD MARKER





REFILL FELT PAD FOR ERASER, SELF-ADHESIVE



MAGNETIC DOCUMENT WINDOW DIN A4



MAGNETIC DOCUMENT WINDOW DIN A3



MONITOR WORK STATION SIT / STAND 4-AXIS, PROFILE ATTACHMENT (SET)



MONITOR SUSPENSION ARM SKY 600, HEIGHT ADJUSTABLE WITH LOCKING (SET)



MONITOR SUPPORT 4-AXIS, HEIGHT ADJUSTABLE (SET)



MONITOR SUPPORT 5-AXIS, HEIGHT ADJUSTABLE (SET)



TABLET MOUNT FRAME



MAGNET FOR TABLET MOUNT FRAME (SET) KEYBOARD HOLDER AL, SLOT 8 (SET)



MATERIAL TRANSPORT



ETRIKE PLATFORM SCOOTER PLS 135



ETRIKE PLATFORM SCOOTER PLS 175



ETRIKE PLATFORM SCOOTER PLS 135, WITH ROAD APPROVAL



ETRIKE PLATFORM SCOOTER PLS 175, WITH ROAD APPROVAL



EXTRUSION PROFILE PALLET 18



ADAPTER PALLET FOR DOLLIES



PALLET LID EURO 1200 X 800 WITH RAT-CHET STRAP MECHANISM AND HOOKS



DOLLY FOR SLC 600 X 400, WITH 2 SWIVEL AND 2 FIXED CASTERS




DOLLY FOR SLC 800 X 600, WITH 5 SWIVEL CASTORS



DOUBLE-DECKER DOLLY FOR SLC 600 X 400, WITH 4 SWIVEL CASTERS

MATERIAL SUPPLY



PARKING RAIL FLAT - FLAT (SET)



END CAP FOR PARKING RAIL FLAT - HIGH (SET)



POSITION MARKING END CAP FOR PARKING RAIL



SCREW-ON SET FOR END CAPS PARKING RAIL HIGH



GUIDING RAIL FIFO (SET)



INFEED CAP FOR GUIDING RAIL FIFO (SET)



SCREW COVER INFEED CAP FOR GUIDING RAIL FIFO



CONNECTING STRIP 140 I, SLOT 8 (SET)



BRUSH BRAKE FOR GUIDING RAIL FIFO



ADJUSTABLE CASTER END STOP FOR GUIDING RAIL FIFO (SET)



CONNECTING ELEMENT FOR FIFO MONO-RAIL RAIL 40 AND 55 (SET)



CONNECTING STRIP 180 B, SLOT 8



COVER PROFILE SLOT 8 - 2.2



ZINC CONNECTION ANGLE 40 FLAT



ALU CONNECTION ANGLE 140 M LENGTH/ CROSS (SET)



CONNECTION PLATE I120 M (SET)



MONORAIL ANGLE CONNECTOR FOR POSTS (SET)



AUTOMATIC CONNECTOR STEEL



MILLING CONNECTOR B, SLOT 8



PLATE CONNECTOR B AL (SET)



ALU CONNECTION ANGLE 30

INTRALOGISTICS AUTOMATION TECHNOLOGY





With the combined expertise of FATH and Flowsort.

Flowsort, a company of the FATH Group and FATH with its expertise in the field of engineering components, offer a wide range of products for efficient material flow on your conveyor system. Modular, flexible, open system.

FLOWSORT DIVERTERS



SPEED FLOW COMPACT SINGLE LINE SORTING MODUL SLD



SPEED FLOW COMPACT DOUBLE LINE SORTING MODUL DLD



ECO FLOW 1.2 DOUBLE LINE SORTING MODUL DLD




ECO FLOW 1.2 ZIGZAG SORTING MODUL 77



X-FLOW 90

ROLLERS



GRAVITY ROLLERS



O-BELT GROOVED



POLY-V



www.flow-sort.com/en/







With FLOWGUIDE you can design your individual lateral guidance for efficient material logistics - optimally perfectly matched to your transported goods and the course of the roller conveyor.

More information:

flowguide.fath24.com



FATH GmbH

Gewerbepark Hügelmühle 31 91174 Spalt

Germany

P:+49 9175 7909-200 F: +49 9175 7909-29

info.de@fath24.com

FATH Kft.

Gyár u. 2 2040 Budaörs Hungary

P: +36 23 880-977 F: +36 23 880-978 info.hu@fath24.com

FATH do Brasil Componentes Industriais Ltda

Rua Santa Mônica, 1106 Parque Industrial San José Cotia - SP 06715 - 865 Brazil

P: +55 11 2898-9753 info.br@fath24.com

Flowsort BV

Rudolf Dieselweg 14 5928 RA Venlo The Netherlands

P: +31 85 0761339 info@flow-sort.com

FATH Inc.

6533 Hazeltine National Drive, Suite 3 Orlando, FL 32822 USA

P: +1 407 601-5900 F: +1 407 601-5905 info.us@fath24.com

FATH Components Ltd.

6 Pegasus Court, North Lane Aldershot Hampshire GU12 4QP Great Britain

P: +44 1252 346610 info.gb@fath24.com

FATH BV

Rudolf Dieselweg 14 5928 RA Venlo The Netherlands

P: +31 773333555 F: +31 773333550 info.nl@fath24.com **FATH** Machine Components (Shanghai) Co., Ltd. Building B5, No. 915 Qian

Ming East Road 201501 Jinshan / Shanghai

PR China

P: +86 21 5774 4520 info.cn@fath24.com

FATH Inc. S.A. de C.V.

Av. Central 230, Int. 140 Los Lermas 67188 Guadalupe, N.L. Mexico

P: +52 81 3424-1428 info.mx@fath24.com

FATH Schweiz AG

Driesbüelstraße 11 8808 Pfäffikon Switzerland

P: +41 79 577 61 97 info.ch@fath24.com